USDA

UNITED STATES DEPARTMENT OF AGRICULTURE

AGRICULTURAL MARKETING SERVICE
COTTON DIVISION
4841 SUMMER AVENUE, MEMPHIS, TENNESSEE 38122
Telephone 901-521-2934

Volume 45, No. 23

January 29, 1981

Cottonseed receipts at oil mills slowed during the week ending January 28, according to the Agricultural Marketing Service, USDA. Harvesting of the cotton crop is nearly completed. Most recent ginnings were from stored seed cotton. Grade certificates received from licensed chemists declined to 439 compared to 635 a week earlier.

Prices paid growers for cottonseed ranged from \$90.00 to \$155.00 per ton, about the same as a week earlier. Oil mills paid gins \$120.00 to \$140.00 per ton for cotton-seed, basis grade 100 and \$105.00 to \$154.00 per ton "as is". Price ranges to both gins and to growers include advances. Wholesale prices for 41 percent protein meal ranged from \$165.00 to \$245.00 per ton in bulk lots and \$185.00 to \$255.00 per ton in sacked lots. Bulk hulls were quoted at \$40.00 to \$88.00 per ton. Sacked hulls were quoted at \$75.00 to \$90.00 per ton.

NOTICE: This is the final cottonseed report for the 1980-81 season. If you wish to remain on the mailing list for this report next season the attached circularization form must be returned.

	Prices	paid	Oil mil	l prices		Wholesale	price	
State	producers	at gins	Basis		41% Prot	ein meal	Hulls	
	Range	Average	grade (100)	As is	Bulk	Sacked	Bulk	Sacked
Oklahoma	130*	130.00*	140		205-235	225-255	60-70	
Texas	105-155	117.001/	/120-130]	Ľ/	165-228	185-252	40-88	75-90
New Mexico	120-130	124.30	140	120	220-225	236-243	60	90
Arizona	99-148	107.301/	,	105-1251/	182-220	222	60-67	
lifornia	90-154	123.301/	,	154	245		75-80	

^{1/} Includes advances.

^{*} Based on only one or two reports.

Marketing		St	andard grades	1/	F	rices - Dollar	s 2/
services office	Low	High	Average this report	Average last report	Range	Average this report	Average last report
			0	KLAHOMA			
Altus Dallas	87.0 95.5	102.5 95.5	95.0 95.5*	97.5 98.0*	130*	130.00*	130.00*
State	87.0	102.5	95.0	97.5	130*	130.00*	130.00*
				TEXAS			
Abilene Altus Austin	86.5 88.0	106.5 103.0	99.0 96.5	100.0 98.0 100.0*	105-130 110-120	115.20 115.60	114.20 120.00
Corpus Christi Dallas El Paso Harlingen	96.0 97.0	101.5 107.0	99.0* 100.5*	104.5* 102.0	120-155	131.30 <u>3</u> /	133.30 <u>3</u> /
Lamesa Lubbock	84.0 78.5	105.0 107.5	98.5 98.5	100.0 99.0	110-130	117.90	121.10 120.00
State	78.5	107.5	98.5	99.5	105-155	117.00 <u>3</u> /	118.10 3/
			NE	W MEXICO			
El Paso Lamesa Lubbock	94.0	101.0	97.5*	102.0* 98.5 105.5*	120-130 130*	123.30 130.00*	121.90
State	94.0	101.0	97.5*	99.5	120-130	124.30	123.00
				ARIZONA			
El Centro El Paso Phoenix	91.5	109.5	99.0	100.5	99-109 100-124* 99-148	102.30 112.00* 107.50 <u>3</u> /	101. 116.00 108.00 <u>3</u> /
State	91.5	109.5	99.0	100.5	99-148	107.30 <u>3</u> /	108.00 <u>3</u> /
			CA	LIFORNIA			
Bakersfield El Centro Fresno					90-109 154	97.00 <u>3</u> / 154.00	99.80 <u>3</u> /
State					90-154	123.30 <u>3</u> /	140.50 <u>3</u> /
			AME	RICAN PIMA			
El Paso Phoenix				97.0*	100-155	122.70	122.50

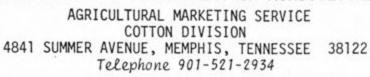
^{1/} Based on grade certificates received from licensed chemists for the period ended January 1981.

^{2/} Prices paid farmers for cottonseed by ginners for the period ended January 28, 1981.

^{3/} Includes advances.

^{*} Based on only one or two reports.

UNITED STATES DEPARTMENT OF AGRICULTURE





Volume 45, No. 22

January 22, 1981

Cottonseed deliveries to western states oil mills continued to decline during the period ended January 21, according to the Cotton Division, Agricultural Marketing Service, USDA. Receipts remained fairly heavy in late harvesting areas of Texas. Harvest continued in late stages in other far western localities. Grade certificates totaled 635 compared with 1,243 last week.

Prices paid growers for cottonseed varied from \$99.00 to \$155.00 per ton, about the same as a week earlier. Oil mills paid ginners \$120.00 to \$140.00 per ton for cottonseed basis grade 100 and \$120.00 to \$154.00 per ton "as is". Price ranges to both gins and to growers include advances. Wholesale prices for bulk 41 percent protein cottonseed meal ranged from \$182.00 to \$245.00 and sacked meal from \$207.00 to \$255.00. Bulk hulls were quoted from \$45.00 to \$88.00 per ton and sacked hulls from \$85.00 to \$100.00 per ton.

CONTRACTOR OF THE PARTY OF THE	Prices	s paid	Oil mil	l prices		Wholesale	price	
State	producers	at gins	Basis		41% Prote	ein meal	Hulls	
	Range	Average	grade (100)	As is	Bulk	Sacked	Bulk	Sacked
Oklahoma	130	130.00	140		220-235	240-255	70	
Гехаs	100-155	118.101/	120-130		190-228	207-242	45-88	85-100
New Mexico	120-130	123.00	140	120	220-225	236-243	60	90
Arizona	99-148	108.001/		105-125 <u>1</u> /	182-220	222	60-67	
fornia	90-154	140.501/		154	200-245	,	67-80	
		_						

Marketing		St	andard grades	1/	Prices - Dollars 2/			
services office	Low	High	Average this report	Average last report	Range	Average this report	Average last report	
			01	KLAHOMA				
Altus	89.5	104.5	97.5	97.5	130*	130.00*	129.80	
Dallas	97.5	98.0	98.0*	.99.5				
State	89.5	104.5	97.5	97.5	130*	130.00*	129.80	
				TEXAS		,		
Abilene	87.5	107.0	100.0	100.5	105-125	114.20	114.20	
Altus	92.0	105.0	98.0	98.0	100-130	120.00	116.80	
Austin	98.0	102.0	100.0*					
Corpus Christi								
Dallas	104.5	104.5	104.5*			1 1 1 2 2 2		
El Paso	92.0	111.0	102.0	102.0	120-155	133.30 <u>3</u> /	130.00 <u>3</u> /	
Harlingen								
Lamesa	88.5	105.5	100.0	100.0	115-130	121.10	122.70	
Lubbock	82.0	109.5	99.0	99.0	110-130	120.00	118.20	
State	82.0	111.0	99.5	99.5	100-155	118.10 <u>3</u> /	117.50 <u>3</u> /	
			NE	W MEXICO				
El Paso	102.0	102.0	102.0*	104.5	120-130	121.90	122.50	
Lamesa	95.0	103.0	98.5	98.0	120 130	111170	144150	
Lubbock	105.5	105.5	105.5*	2202	125-130	127.50		
State	95.0	105.5	99.5	101.5	120-130	123.00	122.50	
				ARIZONA				
El Centro					99-109	101.80	102.30	
El Paso	89.5	114.5	100.5	101.0	100-124	116.00	112.00	
Phoenix	07.5	114.5	100.5		99-148	108.00 3/	108.20 3/	
State	89.5	114.5	100.5	101.0	99-148	108.00 3/	107.90 <u>3</u> /	
			CA	LIFORNIA				
Pakarafi-14								
Bakersfield El Centro					90-109	99.80 3/	96.00 3/	
Fresno					154	154.00	154.00	
State					90-154	140.50 3/	136.90 3/	
7.57.65						_		
			AME	RICAN PIMA				
El Paso Phoenix	97.0	97.0	97.0*		100-155	122.50	123.00	

Based on grade certificates received from licensed chemists for the period ended January 1981.

^{2/} Prices paid farmers for cottonseed by ginners for the period ended January 21, 1981.

^{3/} Includes advances.

^{*} Based on only one or two reports.

UNITED STATES DEPARTMENT OF AGRICULTURE





Volume 45, No. 21

January 15, 1981

Cottonseed continued to move to western states cotton markets at a slow rate, according to the Cotton Division, Agricultural Marketing Service, USDA. Many gins have completed seasonal operations with those remaining open ginning mostly from seed cotton stored in modules. Grade certificates totaled 1,243 this week compared with 2,369 during the previous two week reporting period.

Prices paid growers for cottonseed ranged from \$90.00 to \$155.00 per ton "as is," unchanged from a week earlier. Oil mills paid ginners from \$120.00 to \$140.00 per ton basis grade 100 and \$105.00 to \$154.00 "as is," also unchanged. Price ranges to both ginners and growers include advances. Wholesale prices for bulk 41 percent protein meal were quoted at \$182.00 to \$245.00 and sacked meal from \$220.00 to \$255.00 per ton. Bulk hull prices were \$45.00 to \$88.00 per ton and sacked hulls \$85.00 to \$100.00

	Prices	paid	Oil mil	l prices		Wholesale	price	-1
State	producers	at gins	Basis		41% Prote	ein meal	Hul	lls
	Range	Average	grade (100)	As is	Bulk	Sacked	Bulk	Sacked
Oklahoma	125-130	129.80	140		220-235	240-255	70	
Texas	100-155	117.501/	120-130		200-235	220-254	45-88	85-100
New Mexico	120-130	122.50	140	120	220-230	236-248	60	90
Arizona	99-148	107.901/		105-125 <u>1</u> /	182-220	222	60-67	
California	90-154	136.901/		154	237-245		75-80	

Marketing		Sta	andard grades	1/	I	Prices - Dollar	s 2/
services office	Low	High	Average this report	Average last report	Range	Average this report	Average last report
			01	KLAHOMA			
Altus Dallas	93.0 95.0	106.0 104.0	97.5 99.5	96.5 - 96.5	125-130	129.80	129.30
State	93.0	106.0	97.5	96.5	125-130	129.80.	129,30
				TEXAS			
Abilene Altus Austin	90.5 90.5	107.5 106.0	100.5 98.0	99.5 98.0 84.0	105-125 110-130	114.20 116.80	114.50 112.20
Corpus Christi Dallas El Paso	96.5	111.0	102.0	90.5 100.0	120-155	130.00 3/	131.30
Harlingen Lamesa Lubbock	87.5 77.5	108.5 107.5	100.0	100.0 100.0	115-130 100-125	122.70 118.20	121.10 117.90
State	77.5	111.0	99.5	99.5	100-155	117.50 <u>3/</u>	117.30 3
El Paso Lamesa Lubbock	101.5 94.0	107.0 103.0	104.5 98.0	104.5 99.5 101.0	120-130	122.50	122.20
State	94.0	107.0	101.5	101.5	120-130	122.50	122.30
				ARIZONA			
El Centro El Paso Phoenix	89.0	114.5	101.0	100.5	99-109 100-124* 100-148	102.30 112.00* 108.20 <u>3</u> /	99.30 117.0 106.00
State	89.0	114.5	101.0	100.5	99-148	107.90 <u>3</u> /	106.90 3
			CAI	LIFORNIA			
Bakersfield El Centro Fresno					90-100 154	96.00 <u>3</u> /	154.00 <u>3</u> 99.70 <u>3</u> 158.60
State					90-154	136.90 <u>3</u> /	150.40 <u>3</u>
			AMEI	RICAN PIMA			3
El Paso Phoenix				103.5	100-155	123.00	123.00

Based on grade certificates received from licensed chemists for the period ended January 1981.

^{2/} Prices paid farmers for cottonseed by ginners for the period ended January 14, 1981.

^{3/} Includes advances.

^{*} Based on only one or two reports.

USDA

UNITED STATES DEPARTMENT OF AGRICULTURE

AGRICULTURAL MARKETING SERVICE
COTTON DIVISION
4841 SUMMER AVENUE, MEMPHIS, TENNESSEE 38122
Telephone 901-521-2934

Volume 45, No. 20

January 8, 1981

Movement of cottonseed to oil mills tapered off during the period ended January 7, according to the Cotton Division, Agricultural Marketing Service, USDA. Receipts were heaviest in Texas where harvesting continued at a fairly rapid pace on the Plains. Harvesting was virtually completed over most of the remainder of the Belt. Grade certificates totaled 2,369 during the reporting period compared with 496 received during the last week of December.

Prices paid growers for cottonseed ranged from \$90.00 to \$155.00 mostly on an "as is" basis. A small quantity was sold for animal food at about \$225.00. Oil mills paid ginners \$120.00 to \$140.00 per ton basis grade 100 and \$105.00 to \$154.00 on an "as is" basis. Price ranges to both gins and to growers include advances. Wholesale prices for 41 percent protein cottonseed meal ranged from \$222.00 to \$255.00 per ton for sacked meal and \$182.00 to \$256.00 bulk. Oil mills quoted bulk hulls at \$45.00 to \$88.00 per ton and sacked hulls at \$85.00 to \$100.00 per ton wholesale.

	Prices	paid	Oil mill	prices		Wholesale	price	
State	producers	at gins	Basis		41% Prote	in meal	Hu	lls
56466	Range	Average	grade (100)	As is	Bulk	Sacked	Bulk	Sacked
Oklahoma	120-130	129.30	140		220-235	240-255	70	
Texas	100-155	117.301	/120-130	120	215-256	225-254	45-88	85-100
New Mexico	120-130	122.30	140	120				
Arizona	90-125	106.901	/	105-1251/	182-220	222	60-67	
fornia	90-225	150.401	/	154	237-2451/		75-81	

Marketing		Sta	andard grades	1/	P	rices - Dollar	s 2/
services office	Low	High	Average this report	Average last report	Range	Average this report	Average last report
			0	KLAHOMA			
Altus	91.0	104.0	96.5	97.0	120-130	129.30	129.60
Dallas	95.5	98.5	96.5	96.5	120-130	129.30	129.00
State	91.0	104.0	96.5	97.0	120-130	129.30	129.60
				TEXAS			
Abilene	71.0	107.5	99.5	96.0	110-130	114.50	117.00
Altus	90.0	107.0	98.0	96.5	100-120	112.20	114.30
Austin	76.5	89.0	84.0	90.5			
Corpus Christi	0.505						
Dallas	89.5	91.5	90.5	95.0			
El Paso	97.5	104.0	100.0	99.5	120-155	131.30 3/	125.00*3
Harlingen						_	
Lamesa	80.5	108.0	100.0	99.0	115-130	121.10	
Lubbock	70.0	109.0	100.0	100.0	110-130	117.90	119.40
State	70.0	109.0	99.5	98.5	100-155	117.30 <u>3</u> /	120.80 3
			NE	W MEXICO			
El Paso	99.0	110.0	104.5	107.5	120-130	122.20	120.00*
Lamesa	95.5	104.0	99.5	100.0	220 230		
Lubbock	97.5	104.0	101.0		120-125*	122.50*	125.00*
State	95.5	110.0	101.5	103.0	120-130	122.30	121.70*
				ARIZONA			
71 0					00 100	00.00	100
El Centro	00 5	110 5	100 5	100.0	90-100	99.30	102.
El Paso	99.5	112.5	100.5	102.0	100-124	117.00	117 70 3
Phoenix	00 5	110 5	100 E	102.0	99-125 90-125	106.00 3/	117.70 <u>3</u>
State	99.5	112.5	100.5		90-123	106.90 <u>3</u> /	115.60 <u>3</u>
			CA	LIFORNIA			
Bakersfield					154	154.00 3/	
El Centro					90-109	$99.70 \frac{3}{3}$	98.20 3
Fresno					148-225	158.60	154.00
State					90-225	150.40 <u>3</u> /	140.60 <u>3</u>
			AME	RICAN PIMA			
El Paso	101.5	107.0	103.5	98.5	100-155	123.00	128.80
Phoenix							

^{1/} Based on grade certificates received from licensed chemists for the period ended January 1981.

^{2/} Prices paid farmers for cottonseed by ginners for the period ended January 7, 1981.

^{3/} Includes advances.

^{*} Based on only one or two reports.

UNITED STATES DEPARTMENT OF AGRICULTURE





Volume 45, No. 19

December 23, 1980

Movement of cottonseed to western states oil mills decreased during the period ended December 22, according to the Cotton Division, Agricultural Marketing Service, USDA. Cotton harvesting was slowed by unfavorable weather in some localities. Harvest lingered in final stages but some field stored cotton is yet to be ginned. Grade certificates totaled 496 compared with 842 last week.

Prices paid growers for cottonseed varied from \$90.00 to \$154.00 per ton, about the same as a week earlier. Oil mills paid ginners \$120.00 to \$140.00 per ton for cotton-seed and \$120.00 to \$154.00 "as is". Price ranges to both gins and to growers include advances. Wholesale prices for bulk 41 percent protein cottonseed meal ranged from \$182.00 to \$248.00 per ton and sacked meal \$217.00 to \$266.00. Bulk hulls were quoted at \$50.00 to \$81.00 and sacked hulls from \$75.00 to \$120.00 per ton.

	Prices	paid	Oil mil	ll prices		Wholesale	price	
State	producers	at gins	Basis		41% Prote	ein meal	Hulls	
	Range	Average	grade (100)	As is	Bulk	Sacked	Bu1k	Sacked
Oklahoma	125-130	129.60	130-140		220-240	240-260	70	
KIGHOMA	123-130	129.00	130-140		220-240	240-260	70	
Texas	105-130	120.801/	120-130	1/	210-248	235-266	50-78	75-120
New Mexico	120-125*	121.70*	120	120	220-230	236-248	60	90
Arizona	99-148	115.601/		105-125 <u>1</u> /	182-215	217	60-67	
California	90-154	140.601/		154	245		75-81	

^{1/} Includes advances.

Based on only one or two reports.

Marketing		Sta	andard grades 1		1	Prices - Dollar	
services office	Low	High	Average this report	Average last report	Range	Average this report	Average last report
			OR	KLAHOMA			
Altus	89.0	103.5	97.0	97.5	125-130	129.60	129.80
Dallas	96.0	98.0	96.5	93.0		A CONTRACTOR OF THE PARTY OF TH	127.00
State	89.0	103.5	97.0	97.0	125-130	129.60	129.80
				TEXAS			
Abilene	79.0	105.5	96.0	100.0	105-130	117.00	121.20
Altus	82.0	105.5	96.5	98.0	110-120	114.30	121.20
Austin	77.5	103.5	90.5	20.0	110 120		121.20
Corpus Christi	77.3	103.3	50.5				
Dallas	95.0	95.0	95.0	97.5			
El Paso	96.0	101.0	99.5	101.0	120-130*	125.00*3/	135.00 3/
Harlingen	20.0	-01.0			-50	2/	2100 31
Lamesa	88.0	105.5	99.0	100.0			125.80
Lubbock	89.5	109.5	100.0	100.5	110-125	119.40	123.40
State	77.5	109.5	98.5	100.0	105-130	120.80 <u>3</u> /	122.80 <u>3</u> /
			NEW	W MEXICO			
El Paso	101.5	111.0	107.5	106.5	120*	120.00*	126.
Lamesa	98.0	102.0	100.0	97.5	120	220.00	120.00*
Lubbock	90.0	102.0	100.0	100.5	125*	125.00*	125.00*
	00.0	111 0	100.0				
State	98.0	111.0	103.0	100.0	120-125*	121.70*	125.60
			<u> 4</u>	ARIZONA			
El Centro					99-109	102.80	104.00*
El Paso	97.0	112.5	102.0	102.5	-17.35.5E	2.00 (100) 200 A	121.
Phoenix		100000000000000000000000000000000000000	C	C-1011 2012	99-148	117.70 <u>3</u> /	114.30 3/
State	97.0	112.5	102.0	102.5	99-148	115.60 3/	114.30 3/
			CAI	LIFORNIA			
Bakersfield El Centro					90-109	98.20 3/	154.00 <u>3/</u> 97.50 <u>3/</u>
El Centro Fresno					154	154.00	157.00
State					90-154	140.60 <u>3</u> /	150.60 3/
			AME	RICAN PIMA			
El Paso Phoenix	98.5	98.5	98.5	102.0	120-155	128.80	124.10

Based on grade certificates received from licensed chemists for the period ended December 1980.

^{2/} Prices paid farmers for cottonseed by ginners for the period ended December 22, 1980.

^{3/} Includes advances.

^{*} Based on only one or two reports.

UNITED STATES DEPARTMENT OF AGRICULTURE



AGRICULTURAL MARKETING SERVICE
COTTON DIVISION
4841 SUMMER AVENUE, MEMPHIS, TENNESSEE 38122
Telephone 901-521-2934

Volume 45, No. 18

December 18, 1980

Movement of cottonseed to oil mills picked up in active harvest areas of Texas and continued slow in other western states during the week ended December 17, according to the Cotton Division, Agricultural Marketing Service, USDA. Harvesting reached advanced stages in a number of localities. Wet fields slowed final harvesting in some territories. Most recent ginnings involved cotton from storage. Grade certificates totaled B42 this week compared with 482 last week.

Prices paid growers for cottonseed were mostly unchanged at \$90.00 to \$155.00 per ton at the gin. A small quantity was sold for animal food at about \$225.00. Oil mills paid ginners \$120.00 to \$154.00 per ton for cottonseed basis grade 100 and \$105.00 to \$154.00 per ton "as is". Price ranges to both gins and to growers include advances. Wholesale prices for bulk 41 percent protein cottonseed meal ranged from \$182.00 to \$248.00 per ton and sacked meal \$217.00 to \$266.00. Bulk hulls were quoted at \$45.00 to \$81.00 and sacked hulls from \$75.00 to \$100.00 per ton.

SI Especial American	Prices	paid	Oil mil	1 prices		Wholesale p	rice	
State	producers	at gins	Basis		41% Prote	in meal	Hu1	ls
	Range	Range Average		As is	Bulk	Sacked	Bulk	Sacked
Oklahoma	125-130	129.80	130-140		235-240	255-260	70	
KIGHOMA	125 130	127.00	130 140		255 240	233 200		
'exas	110-155	122.801	/120-135	1/	225-236	241-266	45-78	75-100
New Mexico	120-140	125.60	120	120	220-230	236-248	60	90
Arizona	100-148	114.301	/	105-125 <u>1</u> /	182-215	217	60-67	
ifornia	90-225	150.601	/ 154	154	237-245		75-81	

Marketing		Sta	andard grades	1/		Prices - Dollars 2/			
services office	Low	High	Average this report	Average last report	Range	Average this report	Average last report		
			01	KLAHOMA					
			<u> </u>	KLAHOTA					
Altus	91.5	104.0	97.5	98.0	125-130	129.80	125.40		
Dallas	93.0	93.0	93.0	96.0			130.00*		
State	91.5	104.0	97.0	98.0	125-130	129.80	125.50		
				TEXAS					
Abilene	91.0	108.5	100.0	98.5	110-130	121.20	118.20		
Altus	82.0	105.5	98.0	98.5	110-130	121.20	122.10		
Austin	02.0	103.3	90.0	94.0	110-150	121.20	122.10		
Corpus Christi				54.0					
Dallas	93.0	101.5	97.5	98.0			107.50		
El Paso	98.0	104.5	101.0	99.0	120-155	135.00 3/	129.00 3/		
Harlingen	100000000000000000000000000000000000000		5 D. G. D. S. C.			_	_		
Lamesa	88.5	106.5	100.0	100.0	115-135	125.80	126.40		
Lubbock	85.5	108.0	100.5	101.0	110-135	123.40	120.00		
State	82.0	108.5	100.0	100.0	110-155	122.80 <u>3</u> /	120.30 <u>3</u> /		
			NE	W MEXICO					
El Paso	102.0	110.5	106.5	107.0	120-140	126.40	125.7		
Lamesa	96.0	99.0	97.5	101.0	120*	120.00*	120.00*		
Lubbock	98.5	102.5	100.5	10110	125*	125.00*	125.00*		
State	96.0	110.5	100.0	104.0	120-140	125.60	125.50		
				ARIZONA					
El Centro					104*	104.00*	106.50*		
El Paso	96.0	109.5	102.5	104.5	100-134	121.00	127.00		
Phoenix	,,,,	107.5		20110	100-148	114.30 3/	112.40		
State	96.0	109.5	102.5	104.5	100-148	114.30 3/	112.90 3/		
			CA	LIFORNIA					
Delement 11					154	154.00 3/	154.00 3/		
Bakersfield					90-100	97.50 3/	99.50*3/		
El Centro Fresno					154-225	157.00	157.10		
State					90-225	150.60 3/	153.00 3/		
Deace									
			AME	RICAN PIMA					
El Paso Phoenix	102.0	102.0	102.0	97.5	100-155	124.10	129.80		

^{1/} Based on grade certificates received from licensed chemists for the period ended Decemb

^{2/} Prices paid farmers for cottonseed by ginners for the period ended December 17, 1980.

^{3/} Includes advances.

^{*} Based on only one or two reports.

UNITED STATES DEPARTMENT OF AGRICULTURE

AGRICULTURAL MARKETING SERVICE
COTTON DIVISION
4841 SUMMER AVENUE, MEMPHIS, TENNESSEE 38122
Telephone 901-521-2934



Volume 45, No. 17

December 11, 1980

Movement of cottonseed to oil mills in western states decreased sharply during the week ended December 10, according to the Cotton Division, Agricultural Marketing Service, USDA. Harvest was in final stages but some field stored cotton remains to be ginned. Grade certificates totaled 482 compared with 677 last week.

rices paid growers for cottonseed varied from \$90.00 to \$155.00 per ton, about the same as a week earlier. A small amount reportedly moved as animal feed at around \$225.00. Oil mills paid gins \$120.00 to \$140.00 per ton basis grade 100 and \$103.00 to \$154.00 per ton "as is" for cottonseed. Price ranges to both gins and to growers include advances. Wholesale prices for 41 percent protein meal ranged from \$182.00 to \$248.00 per ton. Sacked meal prices were quoted from \$217.00 to \$266.00 per ton, near the level of a week earlier. Bulk hulls were priced at \$50.00 to \$81.00 per ton and sacked hulls from \$75.00 to \$100.00 per ton, also about unchanged.

	Prices	paid	Oil mill	prices		Wholesale	orice	
State	producers	at gins	Basis		41% Prote	in meal	Hu:	lls
o cace	Range	Average	grade (100)	As is	Bulk	Sacked	Bu1k	Sacked
	4							
Oklahoma	120-130	125.50	140		240	260	70	
Cexas	100-155	120.301/	120-140 <u>1</u>	/120-122	225-248	241-266	50-75	75-100
New Mexico	120-135	125.50	130	120	220-230	236-248	60-70	90
Arizona	97-140	112.901/		103-1301/	182-215	217	65-67	
ifornia	90-225	153.001/		154	240-247		75-81	

Marketing		Sta	andard grades	1/	P	rices - Dollar	s 2/
services office	Low	High	Average this report	Average last report	Range	Average this report	Average last report
			Ol	KLAHOMA			
Altus	91.5	106.5	98.0	98.5	120-130	125.40	124.40
Dallas	94.0	98.0	96.0	94.5	130*	130.00*	
State	91.5	106.5	98.0	97.5	120-130	125.50	124.40
				TEXAS			
Abilene	90.5	105.0	98.5	101.5	110-130	118.20	
Altus	90.5	107.5	98.5	98.0	110-130	122.10	119.70
Austin	89.0	100.0	94.0	93.0			
Corpus Christi							
Dallas	98.0	98.0	98.0	95.0	100-115*	107.50*	100.00*
El Paso	99.0	99.0	99.0	100.0	116-155	129.00 3/	130.00
Harlingen							-
Lamesa	93.0	106.0	100.0	99.5	120-135	126.40	127.00
Lubbock	90.5	107.5	101.0	100.5	115-130	120.00	120.20
State	89.0	107.5	100.0	100.0	100-155	120.30 3/	121.00
			NEV	MEXICO			
El Paso	107.0	107.0	107.0	108.0	120-135	125.70	124.40
Lamesa	101.0	101.0	101.0	99.5	120*	120.00*	125.00*
Lubbock					125*	125.00*	223.00
State	101.0	107.0	104.0	105.0	120-135	125.50	124.40
			1	ARIZONA			
El Centro			7		104-109*	106.50*	98.9
El Paso	98.5	112.0	104.5	102.5	120-134*	127.00*	119.
Phoenix					97-140	112.40 3/	106.30
State	98.5	112.0	104.5	102.5	97-140	112.90 <u>3</u> /	107.10
			CAI	LIFORNIA			
Bakersfield					154	154.00 3/	153.80 3
El Centro					90-109	99.50*3/	98.30
Fresno					154-225	157.10	156.70
State					90-225	153.00 3/	150.50 3
36066			AMET	RICAN PIMA	15 ₁ 5 ₁ 113777777		
			Arter	TOTAL TAIN			
El Paso Phoenix	92.0	102.5	97.5		120-155	129.80	122.50

^{1/} Based on grade certificates received from licensed chemists for the period ended December 1980.

^{2/} Prices paid farmers for cottonseed by ginners for the period ended December 10, 1980.

^{3/} Includes advances.

^{*} Based on only one or two reports.

UNITED STATES DEPARTMENT OF AGRICULTURE





Volume 45, No. 16

December 4, 1980

Cottonseed continued to move to western states oil mills at a moderate rate, according to the Cotton Division, Agricultural Marketing Service, USDA. Seed receipts at southern states oil mills declined as the harvest neared completion. Cottonseed grade certificates received from licensed chemists totaled 1,190 down from 1,537 a week earlier.

This is the last week southern states will be included in the Cottonseed Review this season does to the advanced stage of harvesting.

Southern states: Growers received \$100.00 to \$155.00 per ton for cottonseed, about the same as a week earlier. Oil mills paid gins \$135.00 to \$152.00, mostly \$147.00 to \$152.00 per ton, basis grade, for cottonseed at oil mills. Wholesale prices for 41 percent protein meal ranged from \$205.00 to \$255.00 per ton. Sacked meal prices ranged from \$230.00 to \$275.00 per ton. Bulk hulls were quoted at \$45.00 to \$75.00 per ton and sacked hull prices were quoted at \$70.00 to \$98.00 per ton.

stern states: Cotton producers received \$90.00 to \$155.00 per ton for cottonseed at most is. Gins selling cottonseed for cattle feed paid growers up to \$225.00 per ton, however this market was very limited. Oil mills paid gins \$120.00 to \$135.00 per ton basis grade and \$103.00 to \$154.00 per ton "as is" for cottonseed. Price ranges to gins and to growers include advances. Wholesale prices for 41 percent protein meal ranged from \$182.00 to \$247.00 per ton. Sacked meal quotations ranged from \$217.00 to \$260.00 per ton. Bulk hulls were priced at \$50.00 to \$81.00 per ton at oil mills and sacked hulls were quoted at \$75.00 to \$100.00 per ton.

COTTONSEED AND COTTONSEED PRODUCT PRICES DOLLARS PER TON

Prices paid Oil mill prices Wholesale price producers at gins Basis 41% Protein meal Hulls State grade As is Range Average Bulk Sacked Bulk Sacked (100)255 North Carolina 100-130 107.90 275 88 135 South Carolina 100-140 119.20 140 240-250 260-270 85 Georgia 110-130 117.90 147 255 275 75 95 Alabama 260-266 80-98 100-125 114.20 147-148 235-246 60 - 73Mississippi 110-155 135.40 152 230-235 240-260 50-70 80 Tennessee 152 265-270 70 90 250 Missouri 120* 120.00* 152 265 60-65 Arkansas 112-152 124.80 152 230-265 70-90 205-245 45-65 Louisiana 125-140 128.80 152 230-235 250-260 60-65 85 Oklahoma 120-125 124.40 255-260 95 135 235-240 70 Texas 100-155 121.001/120-1351/ 122 225-240 241-260 75-100 50-70 Mexico 120-135 90 124.40 130 120 220-230 236-248 60 izona 98-148 107.101/ 103-1231/ 182-222 217 65-67 California 90-225 150.501/ 240-247 75-81 154

^{1/} Includes advances.

^{*} Based on only one or two reports.

Marketing	Laboratoria de la constantina della constantina	Sta	andard grades	1/	Prices - Dollars 2/			
services office	Low	High	Average this report	Average last report	Range	Average this report	Average last report	
			NORT	H CAROLINA				
Florence	71.0	100.5	91.5	89.0	100-130	107.90	108.60	
			SOUT	H CAROLINA				
Florence	71.0	108.5	86.0	81.5	100-140	119.20	120.00	
				GEORGIA				
Macon	71.5	100.5	88.0	85.5	110-130	117.90	126.80	
				ALABAMA			74.7	
Birmingham Montgomery	82.5 81.0	97.0 102.0	91.5 92.5	93.5 91.5	100-120 105-125	112.80 116.40	113.40 113.80	
State	81.0	102.0	91.5	92.5	100-125	114.20	113.50	
			MI	SSISSIPPI				
Greenwood Memphis	78.5 81.5	101.5 96.0	92.5 90.0	92.5 92.0	110-155	135.40	135.30 126.70	
State	78.5	101.5	91.5	92.5	110-155	135.40	133.60	
			<u>T</u>	ENNESSEE				
Memphis	72.0	99.5	92.0	91.5			124.80	
			<u>M</u>	IISSOURI				
Hayti	80.5	98.5	92.5	94.0	120*	120.00*	126.70	
			A	RKANSAS				
Blytheville	76.5	98.0	90.5	93.0 91.0	112-152 115-130	126.40 121.30	119.60 125.60	
Little Rock Memphis	72.5 81.0	100.5 90.5	90.0 86.5	88.5				
State	72.5	100.5	90.0	91.5	112-152	124.80	124.00	
			Ī	OUISIANA				
Winnsboro	71.0	100.5	90.0	91.5	125-140	128.80	130.90	

Marketing		Sta	andard grades	1/		Prices - Dollar	rs 2/
services office	Low	High	Average this report	Average last report	Range	Average this report	Average last report
			01	KLAHOMA			
Altus Dallas	91.5 88.5	105.0 97.5	98.0 94.5	100.0 101.0	120-125	124.40	124.00 125.00*
State	88.5	105.0	97.5	100.0	120-125	124.40	124.10
				TEXAS			
Abilene	93.0	105.5	101.5	102.5			113.00
Altus	91.0	107.5	98.0	98.0	110-130	119.70	119.30
Austin	86.0	101.5	93.0	90.5			
Ce us Christi	00.0	101.5	,,,,	, , , ,			
Da_ias	91.5	97.5	95.0	100.0	100*	100.00*	100.00*
El Paso	97.5	102.5	100.0	99.5	120-155	130.00 3/	131.30 3/
Harlingen							
Lamesa	90.5	105.0	99.5	102.0	120-135	127.00	122.70
Lubbock	83.5	108.5	100.5	101.5	115-130	120.20	121.40
State	83.5	108.5	100.0	101.5	100-155	121.00 <u>3</u> /	118.90 <u>3</u>
			N	EW MEXICO			
D1 D	105 5	100 5	100.0	106.5	120-135	124.40	124.40
El Paso	105.5	109.5	108.0 99.5	99.5	125*	125.00*	120.00*
Lamesa Lubbock	98.0	101.0	99.3	99.3	123	123.00	120.00*
State	98.0	109.5	105.0	103.5	120-135	124.40	123,50
				ARIZONA			
El Centro E aso Phoenix	95.0	109.0	102.5	104.0	98-103 100-129 98-148	98.90 119.50 106.30 <u>3</u> /	96.00 129.00* 103.30 <u>3</u>
State	95.0	109.0	102.5	104.0	98-148	107.10 <u>3</u> /	103.50 <u>3</u>
			CA	LIFORNIA			
Bakersfield El Centro Fresno					151-154 90-103 151-225	$\begin{array}{c} 153.80 \ \underline{3}/\\ 98.30 \ \underline{3}/\\ 156.70 \end{array}$	$\begin{array}{c} 154.00 \ \underline{3} \\ 96.70 \ \underline{3} \\ 153.90 \end{array}$
State					90-225	150.50 <u>3</u> /	145.50 <u>3</u>
			AME	RICAN PIMA			
El Paso Phoenix					100-155	122.50	127,30

Based on grade certificates received from licensed chemists for the period ended December 3, 1980.

⁷ Prices paid farmers for cottonseed by ginners for the period ended December 3, 1980.

^{3/} Includes advances.

Based on only one or two reports.



UNITED STATES DEPARTMENT OF AGRICULTURE

AGRICULTURAL MARKETING SERVICE
COTTON DIVISION
4841 SUMMER AVENUE, MEMPHIS, TENNESSEE 38122
Telephone 901-521-2934

Volume 45, No. 15

November 26, 1980

Cottonseed deliveries declined in southern states during the six day period ended November 25, according to the Cotton Division, Agricultural Marketing Service, USDA. Seed receipts at western states oil mills continued at near peak rates. Harvesting was stopped in Texas and Oblahoma by adverse weather. Grade certificates totaled 1,537 for the holiday shortened iod compared to 2,909 a week earlier.

Southern states: Growers received \$100.00 to \$165.00 per ton for cottonseed, about steady compared to a week earlier. Oil mills paid ginners \$140.00 to \$152.00 per ton basis grade 100 for cottonseed, unchanged from last week. Wholesale prices for 41 percent protein cottonseed meal ranged from \$205.00 to \$250.00 mostly \$230.00 to \$245.00 per ton in bulk lots. Sacked meal was quoted at \$230.00 to \$270.00 per ton. Bulk hull prices ranged from \$45.00 to \$75.00 per ton at oil mills and sacked hulls were quoted at \$70.00 to \$98.00 per ton.

stern states: Cottonseed prices paid to growers ranged from \$90.00 to \$157.00 per ton. Oil mills paid gins \$120.00 to \$135.00 per ton basis grade and \$103.00 to \$154.00 per ton "as is". Price ranges to gins and to growers included advances with final settlements to be paid at the completion of the season's operations. Wholesale prices for 41 percent bulk protein meal ranged from \$182.00 to \$245.00 per ton and sacked meal prices were quoted at \$217.00 to \$260.00 per ton. Bulk hull prices at oil mills ranged from \$50.00 to \$85.00 per ton and sacked hulls from \$75.00 to \$100.00 per ton.

	Prices	paid	Oil mil	1 prices	and the same	Wholesale p	rice	
State	producers	at gins	Basis		41% Prote	ein meal	Hul	ls
	Range	Average	grade (100)	As is	Bulk	Sacked	Bulk	Sacked
North Carolina	100-125	108.60						
South Carolina	110-140	120.00	140		240-250	260-270		85
Georgia	100-165	126.80	140-147		235-245	250-265	70-75	85-95
Alabama	100-125	113.50	147-148		235-240	255-266	60-73	80-98
Mississippi	110-152	133.60	152		230-235	250-260	50-70	80
Tennessee	100-152	124.80	152		240	260	65-70	90
Missouri	120-136	126.70	152			260-265	60	
Arkansas	110-145	124.00	152		205-245	230-265	45-65	70-90
Louisiana	120-140	130.90	152		230-235	250	60-65	85
Oklahoma	120-125	124.10	135		235-240	255-260	70	
xas	100-155	118.901/	120-135	1/ 122	225-240	241-260	50-85	75-100
w Mexico	120-135	123.50	130	120	210-230	226-248	60	90
Arizona	94-130	103.501/		103-1231/	182-215	217	65-67	
California	90-157	145.501/		154	237-245	447.TH (27)	60-81	

Marketing		Sta	andard grades			Prices - Dolla	
services office	Low	High	Average this report	Average last report	Range	Average this report	Average last report
			NORT	H CAROLINA			
Florence	70.0	107.5	89.0	85.0	100-125	108.60	109.40
			SOUT	H CAROLINA			
lorence	70.0	100.5	81.5	84.5	110-140	120.00	118.40
				GEORGIA			
Macon	73.5	97.5	85.5	89.0	100-165	126.80	123.3
				ALABAMA			
Birmingham Montgomery	85.5 81.0	107.5	93.5 91.5	92.0 92.0	100-120 110-125	113.40	112.30
State	81.0	107.5	92.5	92.0	100-125	113.80 113.50	115.40 113.50
				SSISSIPPI			
Greenwood	76.5	101.5	92.5	93.5	110-152	135.30	134.30
femphis	87.0	96.5	92.0	91.0	115-140	126.70	126.50
State	76.5	101.5	92.5	93.0	110-152	133.60	132.70
			<u>T</u>	ENNESSEE			(7)
Memphis	82.0	102.0	91.5	92.0	100-152	124.80	128.00
			<u>M</u>	ISSOURI			
Hayti	83.5	103.0	94.0	93.5	120-136	126.70	130.10
			<u>A</u>	RKANSAS			
Blytheville	85.5	98.5	93.0	91.0	110-145	119.60	123.20
Little Rock Memphis	78.5 87.5	106.0 90.0	91.0 88.5	92.5 87.5	115-135	125.60	125.50 150.00*
State	78.5	106.0	91.5	92.0	110-145	124.00	125.40
			L	OUISIANA			
Winnsboro	84.0	100.0	91.5	93.0	120-140	130.90	128.50

UNITED STATES STANDARD GRADES FOR COTTONSEED GRADED AND PRICES PAID FARMERS
PER TON FOR COTTONSEED - Continued

Marketing		St	andard grades	1/		Prices - Dolla	rs 2/
services office	Low	High	Average this report	Average last report	Range	Average this report	Average last report
			Ol	KLAHOMA			
Altus Dallas	91.5 98.0	108.5 103.5	100.0 101.0	99.0 95.5	120-125 125*	124.00 125.00*	121.30 125.00*
State	91.5	108.5	100.0	99.0	120-125	124.10	121.50
				TEXAS			
Abilene Altus Apatin	83.5 89.0 86.5	109.5 106.5 92.5	102.5 98.0 90.5	101.5 99.5 92.0	110-125 110-127	113.00 119.30	111.90 117.40
Copus Christi Dallas El Paso	97.5 93.5	102.5 105.0	100.0 99.5	95.5 99.0	100* 120-155	100.00* 131.30 <u>3</u> /	107.80 131.30 <u>3</u> /
Harlingen Lamesa Lubbock	92.0 70.0	108.0 109.0	102.0 101.5	102.0 102.0	115-130 115-130	122.70 121.40	123.20 119.50
State	70.0	109.5	101.5	101.5	100-155	118.90 <u>3</u> /	117.90 <u>3</u> /
			NE	W MEXICO			
El Paso Lamesa Lubbock	102.5 95.0	110.0 102.5	106.5 99.5	109.5 101.0	120-135 120* 120*	124.40 120.00* 120.00*	123.80 125.00*
State	95.0	110.0	103.5	106.5 RIZONA	120-135	123.50	123.90
Phoenix	99.0	109.5	104.0	106.0	94-100 129* 96-130	96.00 129.00* 103.30 <u>3</u> /	96.00 116.30 100.70 <u>3</u> /
State	99.0	109.5	104.0	106.0	94-130	103.50 <u>3</u> /	101.60 <u>3</u> /
			CAI	LIFORNIA			
Bakersfield El Centro Fresno					154 90-100 101-157	$\begin{array}{c} 154.00 \ \underline{3}/\\ 96.70 \ \underline{3}/\\ 153.90 \end{array}$	$\begin{array}{c} 152.30 \ \underline{3}/\\ 95.00 \ \underline{3}/\\ 153.90 \end{array}$
State					90-157	145.50 <u>3</u> /	146.40 <u>3</u> /
			AMEI	RICAN PIMA			
El Paso Phoenix				100.5	120-155	127.30	122.50

Based on grade certificates received from licensed chemists for the period ended November 25, 1980.

^{2/} Prices paid farmers for cottonseed by ginners for the period ended November 25, 1980.

^{3/} Includes advances.

Based on only one or two reports.



UNITED STATES DEPARTMENT OF AGRICULTURE

AGRICULTURAL MARKETING SERVICE COTTON DIVISION 4841 SUMMER AVENUE, MEMPHIS, TENNESSEE 38122 Telephone 901-521-2934

Volume 45, No. 14

November 20, 1980

Movement of cottonseed was tapering off in south central and southeastern states but building momentum in the west and far west during the period ended November 19, according to the Cotton Division, Agricultural Marketing Service, USDA. Harvesting made good to excellent progress in California, New Mexico and Arizona. Snow and much colder weather delayed the harvest on the Texas Plains. Picking was almost completed in southern states where rain delayed final rvesting. Cottonseed grade certificates totaled 2,909 compared with 2,388 last week.

Southern states: Prices paid growers for cottonseed were steady and ranged mostly from \$95.00 to \$160.00 per ton. Oil mills paid gins \$140.00 to \$152.00 per ton basis grade 100, the same as a week earlier. Wholesale prices for sacked 41 percent protein cottonseed meal ranged from \$230.00 to \$265.00 per ton and bulk meal was quoted from \$210.00 to \$245.00. Hull prices varied from \$45.00 to \$75.00 per ton bulk and \$70.00 to \$95.00 sacked.

stern states: Cottonseed prices paid to growers ranged from \$90.00 to \$205.00 per ton. Oil all prices for seed varied from \$120.00 to \$135.00 per ton basis grade 100 and \$100.00 to \$154.00 "as is". Some prices represented an advance to growers with final settlement at at later date. Wholesale prices for bulk 41 percent protein meal varied from \$160.00 to \$240.00 per ton and \$200.00 to \$260.00 per ton sacked. Bulk hulls ranged form \$50.00 to \$81.00 per ton and sacked hulls were quoted from \$75.00 to \$100.00 per ton.

	Prices	paid	Oil mil	l prices		Wholesale p	rice	
State	producers	at gins	Basis		41% Prote	in meal	Hu1	1s
State	Range	Average	grade (100)	As is	Bulk	Sacked	Bulk	Sacked
North Carolina	100-120	109.40						
South Carolina	95-140	118.40	145		220-230	240-250		80
Georgia	100-160	123.30	140-147		235-245	250-265	70-75	85-95
Alabama	100-125	113.50	147-149		225-240	255-265	60-70	80-95
Mississippi	110-152	132.70	152		220-225	240-260	50-70	75-80
Tennessee	100-152	128.00	152		233	250-253	55-68	88
Missouri	120-152	130.10	152			255	50-60	
Arkansas	110-152	125.40	152		210-230	230-255	45-60	70-85
Louisiana	120-140	128.50	152		230-235	250-260	60-65	80-85
Oklahoma	120-125	121.50	130-135		240	260	70	
exas	100-155	117.901	/120-135	1/ 122	225-240	241-260	50-75	75-100
ew Mexico	120-130	123.90	130	120	200-230	214-248	50-60	90
Arizona	94-148	101.601	/	100-1201/	160-205	200-207	65-67	
California	90-205	146.401	/	154	235-240		60-81	

	Average this report 109.40 118.40	Average last report 110.00 117.20
95-140 100-160	118.40 123.30	117.20
95-140 100-160	118.40 123.30	117.20
95-140 100-160 100-120	123.30	
95-140 100-160 100-120	123.30	
100-160 100-120	123.30	
100-120		125.60
100-120		125.60
ALC: ALS	112.30 115.40	102.70 116.80
	113.50	108.20
	134.30	134.60
	132.70	127.50 134.00
100 150	100.00	(7)
100-152	128.00	118.60
120-152	130.10	131.50
	123.20	122.90
	125.50 150.00*	126.60 150.00*
110-152	125.40	126.40
		4
120-140	128.50	129.60
	110-125 100-125 110-152 115-140 110-152 100-152 110-152 115-138 150* 110-152	110-125

Marketing		Sta	andard grades .	1/		Prices - Dollar	rs 2/
services office	Low	High	Average this report	Average last report	Range	Average this report	Average last report
			01	KLAHOMA			
Altus	91.0	111.5	99.0	100.0	120-125	121.30	120.00
Dallas	94.5	96.0	95.5	91.5	125*	125.00*	120.00*
State	91.0	111.5	99.0	100.0	120-125	121.50	120.00
				TEXAS			
Abilene	94.5	109.0	101.5	97.0	110-120	111.90	116.70
Altus	87.5	105.5	99.5	97.5	110-130	117.40	115.80
Austin	77.5	108.0	92.0	89.5			
ous Christi				12.2			
Darlas	88.0	108.0	95.5	92.5	100-122	107.80	100.00*
El Paso	94.0	101.5	99.0	103.5	120-155	131.30 <u>3</u> /	127.50 <u>3</u>
Harlingen				00.5		100.00	101 50
Lamesa	77.0	110.5	102.0	99.5	115-130	123.20	121.50
Lubbock	77.5	111.5	102.0	100.5	100-130	119.50	116.10
State	77.0	111.5	101.5	100.5	100-155	117.90 <u>3</u> /	117.50 <u>3</u>
			N	EW MEXICO			
Paso	104.5	114.5	109.5	108.0	120-130	123.80	121.40
Lamesa	98.5	104.0	101.0	103.0			
Lubbock					125*	125.00	
State	98.5	114.5	106.5	107.0	120-130	123.90	121.40
				ARIZONA			
El Centro					94-100	96.00	96.00
l ?aso	101.0	113.5	106.0	106.0	100-129	116.30	124.00*
Phoenix					94-148	100.70 3/	104.50 <u>3</u>
State	101.0	113.5	106.0	106.0	94-148	101.60 <u>3</u> /	105.10 <u>3</u>
			. <u>CA</u>	LIFORNIA			
Bakersfield				102.0	151-154	152.30 3/	151.00 3
El Centro				202.0	90-100	95.00 3/	95.00*3
Fresno					151-205	153.90	152.40
State				102.0	90-205	146.40 3/	148.80 3
			AME	RICAN PIMA			
			23413				
El Paso Phoenix	100.5	100.5	100.5	96.0	100-155	122.50	127.00

Based on grade certificates received from licensed chemists for the period ended November 19, 1980.

Prices paid farmers for cottonseed by ginners for the period ended November 19, 1980.

^{3/} Includes advances.

^{*} Based on only one or two reports.



UNITED STATES DEPARTMENT OF AGRICULTURE

AGRICULTURAL MARKETING SERVICE
COTTON DIVISION
4841 SUMMER AVENUE, MEMPHIS, TENNESSEE 38122
Telephone 901-521-2934

Volume 45, No. 13

November 13, 1980

Cottonseed continued to move to oil mills in moderately heavy volume during the week ended November 12, according to the Cotton Division, Agricultural Marketing Service, USDA. Picking made excellent progress in southern states where the harvest was in final stages. Harvesting was in full swing in the San Joaquin Valley, moved at a steady pace in Yuma County, Arizona and Riverside County, California and was just getting underway in the Imperial Valley. Harvesting creased on the Texas Plains following a recent freeze and moved ahead in Oklahoma. Cotton-seed grade certificates totaled 2,388 compared with 2,411 last week.

Southern states: Prices paid growers for cottonseed were generally steady and ranged from \$95.00 to \$165.00 per ton, about the same as last week. Oil mills paid ginners \$140.00 to \$152.00 per ton basis grade 100, unchanged from a week earlier. Wholesale prices for sacked 41 percent protein cottonseed meal ranged from \$240.00 to \$260.00 per ton, and bulk meal from \$220.00 to \$255.00 per ton. Bulk hulls were quoted at \$45.00 to \$75.00 per ton and sacked 11s from \$40.00 to \$95.00.

Western states: Growers received from \$90.00 to \$190.00 per ton for cottonseed. Some prices represented an advance to growers with final settlement at a later date. Oil mill prices were mostly unchanged at \$120.00 to \$132.00 per ton basis grade 100. Wholesale prices for bulk 41 percent protein meal ranged from \$160.00 to \$240.00 per ton, unchanged from last week. Sacked meal was steady at \$200.00 to \$260.00 per ton. Bulk hull prices varied from \$50.00 to \$81.00 and sacked hulls from \$75.00 to \$95.00 per ton, up slightly from a week earlier.

	Prices	paid	Oil mill	prices	***********	Wholesale	price	
State	producers		Basis		41% Prote	in meal	Hu:	lls
	Range	Average	grade (100)	As is	Bulk	Sacked	Bulk	Sacked
North Carolina	105-125	110.00						
South Carolina	95-130	117.20	140		230-240	250-260		80
Georgia	100-165	125.60	140-145		225-255	240-275	70-75	85-95
Alabama	100-125	108.20	147-148		220-235	245-260	55-70	80-95
Mississippi	110-152	134.00	152		220-225	240-260	50-70	75-80
Tennessee	100-135	118.60	152		230	250	60-68	88
Missouri	120-152	131.50	152			255	50-60	
Arkansas	110-152	126.40	152		230-240	255-260	45-60	70-85
Louisiana	120-140	129.60	152		230-235	250-260	60-65	80-85
Oklahoma	120	120.00	130		240	260	65	
xas	100-155	117.501	/120-1321/	122	220-240	236-260	50-70	75-95
w Mexico	120-125	121.40	130	120	200-230	214-248	50-55	85
Arizona	94-148	105.101	/	1201/	160-205	200-207	65-67	
California	90-190	148.801		151	235-240		60-81	

¹ Includes advances.

Marketing		Sta	andard grades			Prices - Dollars 2/			
services office	Low	High	Average this report	Average last report	Range	Average this report	Averag last report		
			NORTI	H CAROLINA					
	70 E	100.0	90.0	87.5	105-125	110.00	111.60		
Florence	70.5	100.0	90.0	07.3	103-123	110.00	111.00		
			SOUTH	H CAROLINA					
Florence	70.0	105.0	85.0	90.5	95-130	117.20	119.70		
			9	GEORGIA					
Macon	70.0	104.5	91.0	94.5	100-165	125.60	126.90		
				ALABAMA					
	00 -	101.0			100 100	102 70	112 10		
Birmingham Montgomery	82.5 83.5	101.0 99.5	92.0 93.5	94.0 94.5	100-120 105-125	102.70 116.80	113.10 116.10		
State	82.5	101.0	92.5	94.0	100-125	108.20	114.10		
			MI	SSISSIPPI			_		
Greenwood	80.0	104.5	94.0	93.0	110-152	134.60	132.30		
Memphis	70.0	102.5	92.0	90.0	120-135	127.50	126.40		
State	70.0	104.5	94.0	93.0	110-152	134.00	131.20		
			<u>T</u>	ENNESSEE					
Memphis	82.0	103.0	91.5	89.5	100-135	118.60	129.00		
			<u>M</u>	ISSOURI					
Hayti	80.0	99.5	91.5	89.0	120-152	131.50	129.30		
			<u>A</u>	ARKANSAS					
Pluthoud 11o	76.0	98.0	88.0	86.0	110-152	122.90	123.00		
Blytheville Little Rock	79.5	102.0	92.0	92.0	115-140	126.60	124.80		
Memphis	83.0	95.5	89.5	87.0	150*	150.00*	140.00*		
State	76.0	102.0	90.5	90.5	110-152	126.40	124.50		
			Ī	OUISIANA					
Winnsboro	79.5	103.0	93.5	93.0	120-140	129.60	128.10		

arketing		St	andard grades	1/	I	Prices - Dolla	
services office	Low	High	Average this report	Average last report	Range	Average this report	Average last report
			01	KLAHOMA			
Altus	88.5	113.0	100.0	100.5	120	120,00	120.00
Dallas	91.5	91.5	91.5	96.5	120*	120,00*	120,00*
State	88.5	113.0	100.0	100.0	120	120.00	120.00
				TEXAS			
Abilene	75.0 85.5	104.5 105.5	97.0 97.5	97.5	110-120	116.70	117 10
Altus Austin	85.0	93.5	89.5	97.5 91.5	110-125	115.80	117.10 122.20
Corous Christ:		2013	02.5	21.3			122.20
Da as	92.0	93.0	92.5	91.5	100*	100.00*	111.00
El Paso	102.5	105.C	103.5	104.5	115-155	127.50 3/	127.50 3/
Harlingen	00 5	107.5				250 200 50	500 707
Lamesa	93.5 82.5	107.5 108.0	99.5 100.5	99.0	115-125	121.50	116,40
Lubbock				99.5	115-125	116,10	115.00
State	75.0	108.0	100.5	98.5	100-155	117.50 3/	116.20 3/
			N	EW MEXICO			
r L sa	103.5 100.5	113.5 107.5	108.0 103.0	108.0	120-125	121.40	122.10
State	100.5	113.5	107.0	106.0	120-125	121.40	122.10
				ARIZONA			
El Centro E Paso Proenix	102.5	112.0	106.0	106,5	94-100 124* 94-148	96.00 124.00* 104.50 3/	95.00* 117.00 99.70 3/
State	102.5	112,0	106.0	106,5	94-148	105.10 3/	102,00 3/
			CA	LIFORNIA			
Bakersfield El Centro Fresno	102.0	102.0	102.0	101,0	151 90-100* 151-190	151.00 <u>3/</u> 95.00* <u>3/</u> 152.40	150.00 <u>3</u> /
State	102.0	102.0	102.0	101.0	90-190	148,80 3/	148.00 3/
			AME	RICAN PIMA		-	_
El Paso Phoenix	96.0	96.0	96.0	97.5	120-155	127.00	123.00

^{1/} Based on grade certificates received from licensed chemists for the period ended November 12,

² rices paid farmers for cottonseed by ginners for the period ended November 12, 1980.

^{3/} Includes advances.

^{*} Based on only one or two reports.

USDA

UNITED STATES DEPARTMENT OF AGRICULTURE

AGRICULTURAL MARKETING SERVICE
COTTON DIVISION
4841 SUMMER AVENUE, MEMPHIS, TENNESSEE 38122
Telephone 901-521-2934

Volume 45, No. 12

November 6, 1980

Cottonseed moved to oil mills in western states in heavier volume as the harvest gained momentum during the week ended November 5, according to the Cotton Division, Agricultural Marketing Service, USDA. Harvesting lingered in final stages in southern states. California and Arizona growers harvested at near peak levels. A killing frost was received on the Texas Plains where harvesting is rapidly gaining momentum. Eastern Oklahoma growers continued to wait for frost fore general harvesting. Cottonseed grade certificates totaled 2,411 compared with 2,658 last week.

Southern states: Prices paid growers were fairly steady and ranged mostly from \$100.00 to \$165.00 per ton at the gin. Oil mills paid ginners \$140.00 to \$152.00 per ton basis grade 100, up \$5.00 to \$7.00 per ton from last week. Wholesale prices for sacked 41 percent protein cottonseed meal ranged from \$240.00 to \$265.00 per ton against \$215.00 to \$255.00 last week. Bulk hulls were quoted at \$45.00 to \$70.00 per ton and sacked hulls at \$60.00 to \$95.00.

stern states: Grower prices for cottonseed ranged from \$95.00 to \$132.00 for cottonseed. Some prices represented an advance to growers with final settlement at a later date. Oil mills paid ginners \$125.00 to \$132.00 per ton basis grade 100. Wholesale prices for bulk 41 percent protein meal ranged from \$160.00 to \$240.00 per ton, mostly \$220.00 to \$230.00. Sacked meal was \$200.00 to \$260.00 per ton, mostly \$240.00 to \$250.00. Bulk hull prices ranged mostly from \$50.00 to \$65.00 and sacked hulls from \$75.00 to \$85.00.

	Prices	paid	Oil mil	1 prices		Wholesale	price	
State	producers	at gins	Basis		41% Prote	in meal	Hu:	lls
	Range	Average	grade (100)	As is	Bulk	Sacked	Bulk	Sacked
North Carolina	105-135	111.60						
South Carolina	100-130	119.70	140		230-240	250-260		80
Georgia	100-165	126.90	140-145		225-245	240-265	70	85-90
Alabama	100-125	114.10	140-147		220-230	240-265	50-70	70-95
Mississippi	110-145	131.20	152		220-245	240-260	50-70	60-75
Tennessee	100-145	129.00	152		235	250-255	55-65	85
Missouri	120-145	129.30	145-152			250-255	50-60	
Arkansas	110-145	124.50	152		225-240	250-260	45-50	70-75
Louisiana	120-145	128.10	152		225-230	250	60-65	80
Oklahoma	120	120.00	130		225-240	245-260	55	
Texas	100-155	116.201	/120-132	1/ 122	220-235	236-260	45-70	63-95
w Mexico	120-130	122.10	130	120	200-230	214-248	50-55	85
Arizona	88-130	102.001	/	100-1201/	160-205	200-207	65-67	
California	144-195	148.001	1	147-151	225-237		70-81	

Marketing		Sta	andard grades	1	Prices - Dollars 2/			
services office	Low	High	Average this report	Average last report	Range	Average this report	Average last report	
		-		•				
			NORT	H CAROLINA				
Florence	72.5	102.0	87.5	92.5	105-135	111.60	112.00	
			SOUT	H CAROLINA				
Florence	70.5	106.5	90.5	93.5	100-130	119.70	122.10	
				GEORGIA				
facon	79.0	102.5	94.5	94.5	100-165	126.90	125.0	
				ALABAMA				
Birmingham Montgomery	84.0 84.0	102.0 101.0	94.0 94.5	93.5 97.0	100-120 100-125	113.10 116.10	113.00 115.60	
State	84.0	102.0	94.0	94.5	100-125	114.10	114.10	
			MI	SSISSIPPI				
Greenwood Memphis	70.5 78.0	103.5 102.5	93.0 90.0	94.5 92.0	110-145 120-135	132.30 126.40	131.90 126.80	
State	70.5	103.5	93.0	94.5	110-145	131.20	130.80	
			<u>T</u>	ENNESSEE			(N)	
Memphis	77.0	98.5	89.5	92.0	100-145	129.00	125.50	
			<u>M</u>	ISSOURI				
Hayti	77.0	102.0	89.0	92.5	120-145	129.30	128.50	
			<u>A</u>	RKANSAS				
Blytheville	75.0	97.5	86.0	90.0	110-145	123.00	125.80	
Little Rock Memphis	80.0 77.5	104.5 97.0	92.0 87.0	93.0 91.0	115-140 140*	124.80 140.00*	126.40 140.00*	
State	75.0	104.5	90.5	92.0	110-145	124.50	126.50	
			Ī	OUISIANA				
Winnsboro	82.0	102.0	93.0	95.0	120-145	128.10	127.5	

Marketing		Sta	andard grades	1/		Prices - Dollar	THE RESERVE AND ADDRESS OF THE PARTY OF THE
services office	Low	High	Average this report	Average last report	Range	Average this report	Average last report
- 2			01	KLAHOMA			
Altus Dallas	91.0 94.5	108.5	100.5 96.5	100.0	120 120*	120.00 120.00*	120.00
State	91.0	108.5	100.0	100.0	120	120.00	120.00
				TEXAS			
Abilene Altus Austin Cpus Christi	83.0 89.5 81.0	102.5 105.0 98.5	97.5 97.5 91.5	96.5 97.0 90.0	110-125 110-132	117.10 122.20	106.30 114.60
Dallas El Paso	78.5 101.0	98.5 109.0	91.5 104.5	91.0 101.0	100-122 115-155	111.00 127.50 <u>3</u> /	107.80 117.30 <u>3</u>
Harlingen Lamesa Lubbock	89.0 81.0	106.0 110.0	99.0 99.5	97.5 99.0	110-125 100-130	116.40 115.00	118.00 113.90
State	78.5	110.0	98.5	98.0	100-155	116.20	112.90 3
			NE	W MEXICO			
Paso Lamesa	103.5 98.5	115.0 101.0	108.0 100.0	110.5	120-130	122.10	120.00
Lubbock							115.00*
State	98.5	115.0	106.0	110.5	120-130	122.10	119.40
			4	ARIZONA			
Centro Paso Phoenix	101.5	114.0	106.5	105.0	95* 100-124 88-130	95.00* 117.00 99.70 <u>3</u> /	88.00 113.00 90.70 <u>3</u>
State	101.5	114.0	106.5	105.0	88-130	102.00 <u>3</u> /	93.10 <u>3</u>
			CA	LIFORNIA			
Bakersfield El Centro	99.5	103.5	101.0	98.5	144-195	150.00 <u>3</u> /	143.70* 92.50*
Freśno	00 5	102 5	101.0	00.5	147	147.00	145.30
State	99.5	103.5	101.0	98.5	144-195	148.00 <u>3</u> /	142.50 <u>3</u>
			AME	RICAN PIMA			
El Paso Phoenix	96.0	98.5	97.5		100-155	123.00	114.60

Based on grade certificates received from licensed chemists for the period ended November 5, 1980.

Prices paid farmers for cottonseed by ginners for the period ended November 5, 1980.

^{3/} Includes advances.

^{*} Based on only one or two reports.

UNITED STATES DEPARTMENT OF AGRICULTURE





Volume 45, No. 11

October 30, 1980

Cottonseed moved to oil mills in western states at increased rates during the week ended October 29, according to the Cotton Division, Agricultural Marketing Service, USDA. Harvesting reached final stages in southern states and was halted in many sections by rain. California and Arizona producers picked cotton at near peak rates. Harvesting in the Plains section of Texas and in Oklahoma increased at a slow rate. Grade certificates received from licensed chemists during the week totaled 2,658 compared to 3,635 last week and 3,082 for the comparable 2k last season.

Southern states: The average grades of cottonseed declined in most southern states as harvesting reached advanced stages. Prices received by growers were about steady to slightly lower this week and ranged from \$100.00 to \$160.00 per ton. Average prices received by growers by states ranged from \$112.00 in North Carolina to \$131.00 per ton in Mississippi. Oil mills paid gins \$140.00 to \$145.00, mostly \$145.00 per ton basis grade 100. Product prices at oil mills were about steady.

tern states: Texas, Oklahoma and New Mexico growers received \$100.00 to \$130.00 per ton and advances of \$115.00 to \$120.00 per ton for cottonseed. Arizona growers received advances of \$86.00 to \$95.00 and prices of \$100.00 to \$124.00 per ton. California growers received \$90.00 to \$95.00 per ton seed advances in the Imperial Valley and \$142.00 to \$188.00, mostly \$142.00 to \$144.00 per ton in the San Joaquin Valley. Oil mills paid gins in western states \$120.00 to \$132.00 per ton for cottonseed basis grade 100 and \$96.00 to \$147.00 per ton "as is". Wholesale prices for cottonseed products were about steady compared to a week earlier. COTTONSEED AND COTTONSEED PRODUCT PRICES DOLLARS PER TON

	Prices	paid	Oil mill	prices		Wholesale p	orice	
State	producers	at gins	Basis		41% Protein meal		Hulls	
	Range	Average	grade (100)	As is	Bulk	Sacked	Bu1k	Sacked
North Carolina	105-135	112.00						
South Carolina	110-140	122.10	140		230-240	250-260		80-90
Georgia	100-160	125.00	140-145		225-255	235-275	60-65	80-85
Alabama	100-125	114.10	140		220-225	240-250	50-65	70-85
Mississippi	110-145	130.80	145		225-235	240-260	50-65	80-75
Tennessee	100-145	125.50	145		230	240-250	55-60	
Missouri	120-145	128.50	145			250	50	
Arkansas	110-145	126.50	145		215-240	240-260	35-50	68-70
Louisiana	120-140	127.50	145		220-225	225	45-60	70-90
Oklahoma	120	120.00	130		225-230	245-250	55-65	90
Texas	100-130	112.901	120-132	122	210-231	210-251	45-65	5-100
Mexico	115-130	119.40	130	120	200-220	214-238	50	80
zona	86-124	93.101	/	96 1/	200-205		60-65	
California	90-188	142.501	/	147	220-227		70-81	

Marketing		St	andard grades			Prices - Dolla	
services office	Low	High	Average this report	Average last report	Range	Average this report	Average last report
			NORT	H CAROLINA			
				7			
Florence	72.0	103.0	92.5	96.5	105-135	112.00	115.50
			SOUT	H CAROLINA			
Florence	77.0	107.5	93.5	95.5	110-140	122.10	118.90
				GEORGIA			
Macon	77.5	105.5	94.5	95.0	100-160	125.00	127.9
				ALABAMA			
Birmingham	82.5	102.5	93.5	94.0	100-120	113.00	111.90
Montgomery	92.0	103.0	97.0	97.0	100-125	115.60	114.30
State	82.5	103.0	94.5	95.0	100-125	114.10	112.90
			MI	SSISSIPPI			
Greenwood	77.5	105.5	94.5	97.5	110-145	131.90	132.10
Memphis	83.5	101.5	92.0	95.0	120-140	126.80	127.20
State	77.5	105.5	94.5	97.0	110-145	130.80	131.10
			<u>r</u>	TENNESSEE			U 1/4
Memphis	82.5	101.5	92.0	93.5	100-145	125.50	125.40
			<u>*</u>	MISSOURI			
Hayti	79.5	101.5	92.5	94.5	120-145	128.50	128.10
			<u>.</u>	ARKANSAS			
Blytheville	75.5	110.5	90.0	91.5	110-145	125.80	125.10
Little Rock	81.0	103.5	93.0	94.5	115-145	126.40	124.70
Memphis	87.0	95.5	91.0	91.0	140*	140.00*	
State	75.5	110.5	92.0	93.5	110-145	126.50	124.80
			1	LOUISIANA			
Winnsboro	82.5	104.0	95.5	97.5	120-140	127.50	127.40
WEIIIISDOEG	02.5	104.0	,,,,	77.3	120 140	127.50	127.40

Marketing		Sta	andard grades :			Prices - Dollar	
services office	Low	High	Average this report	Average last report	Range	Average this report	Average last report
			OH	KLAHOMA			
Altus Dallas	91.5	106.5	100.0	101.5	120	120.00	120.00
State	91.5	106.5	100.0	101.5	120	120.00	120.00
				TEXAS			
Abilene Altus Étin Corpus Christi	85.0 87.5 72.5	102.0 102.5 98.0	96.5 97.0 90.0	99.5 95.0	110-125 100-130	106.30 114.60	113.30 113.20
Dallas El Paso Harlingen	90.0 96.0	91.5 107.5	91.0 101.0	92.5	100-122 116-120	107.80 117.30 <u>3</u> /	101.70 116.00* <u>3</u>
Lamesa Lubbock	82.0 74.5	106.0 107.0	97.5 99.0	98.0 99.0	112-125 110-120	118.00 113.90	117.50 114.90
State	72.5	107.5	98.0	98.0	100-130	112.90 <u>3</u> /	112.70 <u>3</u> /
			The second secon	MEXICO			
El Paso Lubbock	107.5	113.0	110.5		116-130 115*	120.00 115.00*	120.60
State	107.5	113.0	110.5		115-130	119.40	120.60
				ARIZONA			
Centro El Paso Phoenix	97.5	112.0	105.0	103.5	88 100-124 86-95	88.00 113.30 90.70 <u>3</u> /	88.00* 113.30 91.00 <u>3</u> /
State	97.5	112.0	105.0	103.5	86-124	93.10 <u>3</u> /	95.00 <u>3</u> /
			CA	LIFORNIA			
Bakersfield El Centro Fresno	98.0	100.0	98.5	100.0	142-144 90-95* 142-188	143.70 <u>3/</u> 92.50* <u>3/</u> 145.30	143.80 <u>3/</u> 90.00* <u>3</u> 144.30
State	98.0	100.0	98.5	100.0	90-188	142.50 <u>3</u> /	142.80 <u>3</u> /
			AME	RICAN PIMA			
El Paso Phoenix					100-124	114.60	110.70

Based on grade certificates received from licensed chemists for the period ended October 29, 1980.

^{2/} Prices paid farmers for cottonseed by ginners for the period ended October 29, 1980.

^{3/} Includes advances.

^{*} Based on only one or two reports.

UNITED STATES DEPARTMENT OF AGRICULTURE

AGRICULTURAL MARKETING SERVICE
COTTON DIVISION
4841 SUMMER AVENUE, MEMPHIS, TENNESSEE 38122
Telephone 901-521-2934



Volume 45, No. 10

October 23, 1980

Movement of cottonseed to oil mills continued at a steady rate during the week ended October 22, according to the Cotton Division, Agricultural Marketing Service, USDA. Rain delayed harvesting a few days in the central and southeastern portions of the Belt but picking was again building momentum as fields dried. Harvesting moved past the two-thirds point in south central and southeastern states, neared completion in central Texas and expanded in the Texas Plains, Oklahoma, New Mexico, Arizona and California. Cottonseed grade certificates to aled 3,635 against 3,402 last week.

Southern states: Prices received by growers were steady to slightly higher and ranged from \$100.00 to \$165.00 per ton at the gin, about \$5.00 per ton above last week. Oil mills in southern states paid ginners \$135.00 to \$145.00 per ton for seed basis grade 100, unchanged from last week. Wholesale prices for sacked 41 percent protein cottonseed meal ranged from \$215.00 to \$255.00 per ton, up about \$5.00 from a week earlier. Prices for bulk hulls varied from \$35.00 to \$70.00 per ton and sacked hulls from \$65.00 to \$85.00, the same as last week.

tern states: Growers received \$100.00 to \$187.00 per ton, mostly \$100.00 to \$120.00 for cottonseed and advances of \$86.00 to \$90.00 per ton. Seed advances to gins in some Arizona, California and Texas areas varied from \$88.00 to \$130.00 per ton. Oil mills paid gins mostly \$130.00 per ton basis grade 100. Wholesale prices for bulk 41 percent protein meal were \$150.00 to \$230.00 per ton, mostly \$210.00 to \$220.00 and \$210.00 to \$250.00 per ton sacked, mostly \$230.00 to \$240.00. Bulk hull prices varied from \$45.00 to \$81.00 per ton, mostly \$50.00 to \$65.00 and sacked hulls ranged from \$70.00 to \$100.00.

	Prices	s paid	Oil mil	l prices	Wholesale price					
State	producers	s at gins	Basis		41% Prote	in meal	Hul	ls		
	Range	Average	grade (100)	As is	Bulk	Sacked	Bulk	Sacked		
North Carolina	105-135	115.50	135		220	240	65	80		
South Carolina	100-125	118.90	135		220	240	65	80		
Georgia	100-165	127.90	140		220	235	60-70	80-85		
Alabama	100-120	112.90	140		220-225	240-245	50-60	70-85		
Mississippi	110-145	131.10	145		200-225	220-250	48-60	68-80		
Tennessee	100-145	125.40	145		209	229-230	50-55			
Missouri	120-145	128.10	145			250	40-50			
Arkansas	110-145	124.80	145		195-215	215-243	35-45	65-70		
Louisiana	120-140	127.40	145		220-230	248-255	50-60	80		
Oklahoma	120	120.00	130		225-240	245-260	50-62			
Teres	100-132	112.701	/116-132	122	210-230	210-250	45-65	65-100		
Mexico	116-130	120.60	130	116	220	214-230	50-70	80		
Arizona	86-120	95.001	/	88-94 1/	150-180		55-65			
California	90-187	142.801	/	142-146	210-220		60-81			

Marketing		Sta	andard grades			Prices - Dolla	
services office	Low	High	Average this report	Average last report	Range	Average this report	Average last report
			NORT	H CAROLINA			
Florence	73.5	106.5	96.5	98.0	105-135	115.50	119.50
			SOUT	H CAROLINA			
Florence	82.0	108.0	95.5	99.0	100-125	118.90	119.50
79.				GEORGIA			
Macon	82.5	107.5	95.0	95.5	100-165	127.90	125.00
				ALABAMA			1,50
Birmingham Montgomery	84.0 82.5	104.0 108.5	94.0 97.0	92.5 95.5	100-120 100-120	111.90 114.30	112.80 115.00
State	82.5	108.5	95.0	93.0	100-120	112.90	113.50
			MI	SSISSIPPI			
Greenwood Memphis	85.0 84.5	107.5 102.0	97.5 95.0	96.0 94.0	110-145 120-140	132.10 127.20	132.70 125.50
State	84.5	107.5	97.0	96.0	110-145	131.10	131.70
			2	TENNESSEE			4.1
Memphis	85.5	103.5	93.5	91.0	100-145	125.40	128.20
			<u> 1</u>	MISSOURI			
Hayti	86.0	103.0	94.5	91.5	120-145	128.10	130.50
			1	ARKANSAS			
Blytheville Little Rock Memphis	84.5 84.0 82.5	97.5 104.0 96.5	91.5 94.5 91.0	90.5 94.5 92.0	110-145 110-140	125.10 124.70	123.10 123.30 145.00*
State	82.5	104.0	93.5	93.0	110-145	124.80	123.80
			1	LOUISIANA			
Winnsboro	87.0	106.5	97.5	96.5	120-140	127.40	127.3

Marketing	1 300	St	andard grades			Prices - Dollar	
services	Low	High	Average this report	Average last report	Range	Average this report	Average last report
				2.5			
			<u>Ol</u>	KLAHOMA			
Altus Dallas	95.0	109.5	101.5	101.0	120	120.00	120.00
State	95.0	109.5	101.5	101.0	120	120.00	120.00
				TEXAS			
Abilene						,	-
Altus	90.0	104.0	99.5	101.5	110-120	113.30	120.00*
Austin	78.5	104.5	95.0	95.0	100-132	113.20	120.60
Corpus Christi	70.5	104.5	33.0	93.0	100-132	113.20	120.00
las	84.0	98.5	92.5	00.0	100-110	101.70	106.30
El Paso	04.0	30.3	92.5	90.0	116*		100.30
					110×	116.00* <u>3</u> /	
Harlingen Lamesa	00 5	106.0	00.0		110 105	117 50	
	80.5	106.0	98.0	00.5	110-125	117.50	110 00
Lubbock	84.5	109.5	99.0	98.5	110-125	114.90	112.00
State	78.5	109.5	98.0	96.0	100-132	112.70 <u>3</u> /	112.00
			NE	W MEXICO			
Paso obock					116-130	120.60	
State					116-130	120.60	
				ARIZONA			
El Centro					88*	88.00*	
Paso	99.0	109.5	103.5		100-120	113.30	
Loenix					86-95	91.00 3/	
State	99.0	109.5	103.5		86-120	95.00 3/	
			CA	LIFORNIA		36	
Bakersfield	98.0	101.0	100.0		142-144	143.80 3/	
El Centro					90*	90.00* 3/	
Fresno					140-187	144.30	
State	98.0	101.0	100.0		90-187	142.80 3/	
			AME	RICAN PIMA		_	
El Paso Phoenix					100-116	110.70	

^{1/} Based on grade certificates received from licensed chemists for the period ended October 22, 1980.

Prices paid farmers for cottonseed by ginners for the period ended October 22, 1980. Includes advances.

Based on only one or two reports.



UNITED STATES DEPARTMENT OF AGRICULTURE

AGRICULTURAL MARKETING SERVICE
COTTON DIVISION
4841 SUMMER AVENUE, MEMPHIS, TENNESSEE 38122
Telephone 901-521-2934

Volume 45, No. 9

October 16, 1980

Cottonseed moved to oil mills at an increasing rate during the week ended October 15, according to the Cotton Division, Agricultural Marketing Service, USDA. Harvesting made good to excellent progress in the southeastern and south central states and in central Texas and Oklahoma. In the far west picking was building momentum. Cottonseed grade certificates totaled 3,402 compared with 1,575 last week.

per ton at the gin. Oil mills in southern states paid ginners \$135.00 to \$145.00 per ton for seed basis grade 100. Wholesale prices for sacked 41 percent protein cottonseed meal ranged from \$210.00 to \$255.00 per ton. Prices for bulk hulls varied from \$35.00 to \$70.00 per ton and sacked hulls from \$65.00 to \$85.00.

Western states: Grower prices for cottonseed ranged from \$100.00 to \$130.00 per ton. Oil ills paid ginners \$120.00 to \$142.00 per ton basis grade 100. Oil mill prices for seed were bottly Texas and Oklahoma. Wholesale prices for sacked 41 percent protein meal ranged from \$228.00 to \$250.00 per ton. Bulk meal was quoted from \$187.00 to \$230.00 per ton. Sacked hulls traded from \$65.00 to \$88.00 and bulk hulls moved from \$45.00 to \$85.00 per ton.

	Prices	paid	Oil mill	prices		Wholesale	price	
State	producers	at gins	Basis		41% Prot	ein meal	Hulls	
	Range	Average	grade (100)	As is	Bulk	Sacked	Bulk	Sacked
North Carolina	105-138	119.50	135		220	240	65	80
South Carolina	100-135	119.50	135		220	240	65	80
Georgia	90-160	125.00	140		215	230	60-70	80
Alabama	100-125	113.50	140		205-225	230-250	60	70-85
Mississippi	120-145	131.70	145		215-218	235-240	50-60	70-80
Tennessee	100-155	128.20	145		225	225-245	50-55	
Missouri	125-145	130.50	145			240-245	40-50	
Arkansas	108-145	123.80	145		195-218	210-250	35-45	65-70
Louisiana	120-135	127.30	145		220-230	240-255	60	80
Oklahoma	120	120.00	130		215-230	237-250	55-62	
xas	100-130	112.00	120-132	122	210-225	228-244	45-63	65-88
ew Mexico Arizona								
California			142		187-215		60-85	

Marketing		Sta	andard grades			Prices - Dollar	A STATE OF THE PARTY OF THE PAR
services office	Low	High	Average this report	Average last report	Range	Average this report	Average last repor
			NORT	H CAROLINA			
Florence	91.0	103.0	98.0	100.0	105-138	119.50	118.70
			SOUT	H CAROLINA			
Florence	84.5	106.0	99.0	101.0	100-135	119.50	118.90
				GEORGIA			
Macon	81.5	104.0	95.5	96.0	90-160	125.00	129.0
			3	ALABAMA			
Birmingham Montgomery	74.5 89.0	102.5 101.5	92.5 95.5	90.5 95.0	100-125 100-120	112.80 115.00	112.20 117.00
State	74.5	102.5	93.0	92.5	100-125	113.50	114.10
			MI	SSISSIPPI			
Greenwood Memphis	73.5 84.0	104.5 101.0	96.0 94.0	93.5 89.5	120-145 120-130	132.70 125.50	137.90 134.50
State	73.5	104.5	96.0	92.5	120-145	131.70	137.20
			<u>T</u>	ENNESSEE			£70
Memphis	81.0	101.5	91.0	87.5	100-155	128.20	124.40
			<u>M</u>	ISSOURI			
Hayti	81.0	100.0	91.5	90.5	125-145	130.50	135.50
			<u>A</u>	RKANSAS			
Blytheville Little Rock Memphis	83.0 83.0 85.5	101.5 103.0 99.0	90.5 94.5 92.0	89.0 92.5 86.0	110-145 108-140 145*	123.10 123.30 145.00*	123.80 129.50
State	83.0	103.0	93.0	91.0	108-145	123.80	127.90
			<u>L</u>	OUISIANA			
Winnsboro	85.0	106.5	96.5	93.5	120-135	127.30	134.00

Marketing		Sta	andard grades	1/		Prices - Dolla	rs 2/
services office	Low	High	Average this report	Average last report	Range	. Average this report	Average last report
			<u>O</u>	KLAHOMA			
Altus Dallas	93.5	109.5	101.0		120	120.00	
State	93.5	109.5	101.0		120	120.00	
	*			TEXAS			
Abilene							
Altus	92.5	106.0	101.5		120*	120.00*	
Amatin c. pus Christi	86.0	105.0	95.0	95.5	115-130	120.60	119.00
Dallas El Paso Harlingen	87.0	93.0	90.0	93.0	100-120	106.30	104.60
Lubbock	76.0	108.5	98.5	96.5	112-120	112.00	111.20
State	76.0	108.5	96.0	95.0	100-130	112.00	110.80

NEW MEXICO

El Paso Lubbock

State

ARIZONA

F Centro El Paso Phoenix

State

CALIFORNIA

Bakersfield El Centro Fresno

State

AMERICAN PIMA

El Paso

Phoenix

Based on grade certificates received from licensed chemists for the period ended October 15,

2/ Prices paid farmers for cottonseed by ginners for the period ended October 15, 1980.

Based on only one or two reports.



UNITED STATES DEPARTMENT OF AGRICULTURE

AGRICULTURAL MARKETING SERVICE
COTTON DIVISION
4841 SUMMER AVENUE, MEMPHIS, TENNESSEE 38122
Telephone 901-521-2934

Volume 45, No. 8

October 9, 1980

Cottonseed receipts dropped off at oil mills during the week ended October 8, according to the Cotton Division, Agricultural Marketing Service, USDA. Cotton harvesting was delayed for a few days as light to heavy rains moved across wide sections of the Belt. Picking was again building momentum in south central and southeastern states, central Texas and Oklahoma. In the far west, only a small amount of early harvesting has occurred.

Cottonseed prices paid Texas growers ranged from \$97.00 to \$130.00 per ton at the gin. Oil mills paid ginners \$120.00 to \$132.00 per ton basis grade 100. Wholesale prices for bulk cottonseed meal, 41 percent protein ranged from \$210.00 to \$225.00 per ton. Sacked meal prices ranged from \$228.00 to \$244.00 per ton. Bulk hulls varied in price from \$45.00 to \$60.00 per ton.

Ginners in southern states paid growers \$90.00 to \$165.00 per ton for cottonseed. Oil mills paid ginners \$135.00 to \$145.00 per ton basis grade 100. Wholesale prices for sacked 41 percent protein cottonseed meal ranged from \$210.00 to \$265.00 per ton with bulk meal bringing \$190.00 to \$245.00. Prices for bulk hulls varied from \$35.00 to \$70.00 per ton with sacked hulls trading from \$55.00 to \$90.00.

COTTONSEED AND COTTONSEED PRODUCT PRICES DOLLARS PER TON

76-25-290	Prices	paid	Oil mill	prices		Wholesale	price	
State	producers	at gins	Basis		41% Prot	ein meal	Hu.	lls
	Range	Average	grade (100)	As is	Bulk	Sacked	Bulk	Sacked
North Carolina	105-138	118.70						
South Carolina	110-125	118.90	135		220	240	65	80-90
Georgia	90-165	129.00	140		215-245	230-265	60-70	80
Alabama	100-125	114.10	140		205-220	225-240	52-60	65-80
Mississippi	110-155	137.20	145		200-218	220-240	35-60	55-80
Tennessee	100-150	124.40	145		225	225-240	50-55	
Missouri	120-155	135.50	145			225-235	40	
Arkansas	112-155	127.90	145		190-215	210-240	35-45	70
Louisiana	120-140	134.00	145		200-230	230-255	60	80-90
Oklahoma								
Texas	97-130	110.80	120-132	122	210-225	228-244	45-60	65-88
New Mexico Arizona California								

Marketing		Sta	andard grades	Prices - Dollars 2/			
services office	Low	High	Average this report	Average last report	Range	Average this report	Average last repor
			NORTI	H CAROLINA			
71	0/ 5	103.5	100.0	100.0	105-138	118.70	126.00
Florence	94.5	103.5	100.0	100.0	103-136	110.70	120.00
			SOUT	H CAROLINA			
Florence	95.0	106.5	101.0	101.0	110-125	118.90	118.50
				GEORGIA		. 4	
Macon	73.0	105.0	96.0	98.0	90-165	129.00	127.30
				ALABAMA			***
Birmingham Montgomery	74.5 87.0	101.0	90.5 95.0	91.5 96.0	100-125 100-125	112.20 117.00	110.50 110.00
State	74.5	101.0	92.5	92.0	100-125	114.10	110.30
			MI	SSISSIPPI			
01	81.0	108.5	93.5	93.5	110-155	137.90	131.70
Greenwood Memphis	83.0	98.5	89.5	92.0	120-140	134.50	125.00
State	81.0	108.5	92.5	93.0	110-155	137.20	129.60
			<u> </u>	PENNESSEE			çi.
Memphis	71.5	99.5	87.5	90.5	100-150	124.40	123.50
			<u>*</u>	MISSOURI			
Hayti	81.5	103.0	90.5	90.0	120-155	135.50	127.00
			· <u>/</u>	ARKANSAS			
Blytheville	78.5	97.5	89.0	88.5	112-145	123.80	119.50
Little Rock	82.0	102.0	92.5	92.5	115-155	129.50	
Memphis	83.5	88.0	86.0	90.5			150.00*
State .	78.5	102.0	91.0	91.0	112-155	127.90	122.10
]	LOUISIANA			×
Winnsboro	84.0	105.5	93.5	94.0	120-140	134.00	131.60

Marketing		St	andard grades :	Prices - Dollars 2/			
services office	Low	High	Average this report	Average last report	Range	Average this report	Average last report

OKLAHOMA

Altus Dallas

State

m	EX	A	C
1	E_{Λ}	n	0

Abilene							
Altus Austin	85.0	105.5	95.5	96.5	100-130	119.00	117.20
Cinus Christi Dallas	87.0	100.5	93.0	93.5	97-122	104.60	102.40
El Paso Harlingen	06.0	107.0	06.5		100 100	111 00	
Lubbock	86.0	107.0	96.5		100-120	111.20	
State	85.0	107.0	95.0	95.0	97-130	110.80	106.90

NEW MEXICO

Paso

State

ARIZONA

El Centro E 'aso Phoenix

State

CALIFORNIA

Bakersfield El Centro Fresno

State

AMERICAN PIMA

El Paso Phoenix

^{1/} Based on grade certificates received from licensed chemists for the period ended October 8, 1980.

Prices paid farmers for cottonseed by ginners for the period ended October 8, 1980.

^{*} Based on only one or two reports.



UNITED STATES DEPARTMENT OF AGRICULTURE

AGRICULTURAL MARKETING SERVICE
COTTON DIVISION
4841 SUMMER AVENUE, MEMPHIS, TENNESSEE 38122
Telephone 901-521-2934

Volume 45, No. 7

October 2, 1980

Cottonseed receipts at oil mills increased during the week ended October 1, according to the Cotton Division, Agricultural Marketing Service, USDA. Rains delayed the cotton harvest in south central and southeastern states. Picking and ginning was about completed in south Texas and was delayed by rain across the remainder of Texas and in Oklahoma. Harvesting was in the very early stages in the far west. Grade certificates from licensed chemists totaled 1,169 compared with 1,294 last week.

Cottonseed and cottonseed products prices held fairly steady. In south central and south-eastern states ginners paid growers \$100.00 to \$165.00 per ton for cottonseed. Oil mills paid ginners \$135.00 to \$155.00 per ton basis grade 100. Texas growers received \$95.00 to \$130.00 per ton on an "as is" basis. Oil mills paid ginners in Texas \$120.00 to \$132.00 per ton basis grade 100. Wholesale prices for sacked 41 percent protein cottonseed meal ranged from \$210.00 to \$255.00 per ton. Bulk meal was quoted from \$190.00 to \$235.00 per ton. ecked hulls moved from \$60.00 to \$90.00 per ton with bulk hulls trading at \$40.00 to \$70.00 per ton.

COTTONSEED AND COTTONSEED PRODUCT PRICES DOLLARS PER TON

	Prices	paid	Oil mill	prices		Wholesale	price	
State	producers	at gins	Basis		41% Prot	ein meal	Hu.	lls
	Range	Average	grade (100)	As is	Bulk	Sacked	Bulk	Sacked
North Carolina	120-138	126.00						
South Carolina	100-125	118.50	135		222	240		80
Georgia	110-165	127.30	135		215-235	230-255	65-70	80-85
Alabama	105-115	110.30	140-145		205-225	225-245	60	65-80
Mississippi	100-155	129.60	155		198-220	217-240	40-60	$-\frac{60-80}{60-80}$
Tennessee	100-140	123.50	150-155		210	220-230	50-60	00 00
Missouri	120-140	127.00	155			245-250	50	
Arkansas	112-150	122.10	155		190-225	210-250	40-50	70
Louisiana	120-140	131.60	140-155		210	235-240	55-60	75-90
lahoma								_ 13_30 .
	95–130	106.90	120-132	122	220-225	236-245	50-60	78-85
New Mexico Arizona California			120 132	122	220-225	230-245	50-60	,

Marketing		Sta	andard grades		Prices - Dollars 2/			
services office	Low	High	Average this report	Average last report	Range	Average this report	Average last report	
			NORT	H CAROLINA				
Florence	94.5	100.5	100.0	98.5	120-138	126.00	120.00*	
			SOUT	H CAROLINA				
Florence	90.0	107.0	101.0	100.0	100-125	118.50	119.10	
				GEORGIA				
Macon	88.0	105.0	98.0	97.5	110-165	127.30	126.90	
		0 K - 1		ALABAMA				
Birmingham Montgomery	70.0 90.5	102.5 103.5	91.5 96.0	95.0 93.0	110-115 105-115	110.50 110.00		
State	70.0	103.5	92.0	95.0	105-115	110.30		
			MI	SSISSIPPI				
Greenwood Memphis	77.5 79.5	105.5 99.0	93.5 92.0	94.0 93.5	120-155 100-140	131.70 125.00	131.10 122.90	
State	77.5	105.5	93.0	93.5	100-155	129.60	126.00	
			<u>T</u>	ENNESSEE			3.50	
Memphis	80.0	101.5	90.5	93.0	100-140	123.50	115.90	
			<u>M</u>	ISSOURI				
Hayti	83.0	99.0	90.0	94.0	120-140	127.00	115.10	
			<u>A</u>	RKANSAS				
Blytheville Little Rock	77.0 80.0	110.0 104.0	88.5 92.5	92.0 93.5	112-140	119.50	120.50	
Memphis	86.5	93.5	90.5	91.5	150*	150.00*	140.00*	
State	77.0	110.0	91.0	93.0	112-150	122.10	121.80	
			<u>I</u>	OUISIANA				
Winnsboro	84.5	103.0	94.0	93.5	120-140	131.60		

Marketing		St	andard grades .	1/	Prices - Dollars 2/			
services office	Low	High	Average this report	Average last report	Range	Average this report	Average last report	

OKLAHOMA

Altus Dallas

State

				TEXAS			
Abilene Altus Austin pus Christi Dallas	82.0 79.0 81.5	107.5 95.5 104.5	96.5 87.5 93.5	97.5 86.5 93.0	115–130 95–120	117.20	108.20 105.40
El Paso Harlingen Lubbock				88.0			98.30
State	79.0	107.5	95.0	93.5	95-130	106.90	106.40

NEW MEXICO

Paso Lubbock

State

ARIZONA

F' Centro Paso Phoenix

State

CALIFORNIA

Bakersfield El Centro Fresno

State

AMERICAN PIMA

El Paso Phoenix

Based on grade certificates received from licensed chemists for the period ended October 1, 1980.

Prices paid farmers for cottonseed by ginners for the period ended October 1, 1980.

* Based on only one or two reports.



UNITED STATES DEPARTMENT OF AGRICULTURE

AGRICULTURAL MARKETING SERVICE
COTTON DIVISION
4841 SUMMER AVENUE, MEMPHIS, TENNESSEE 38122
Telephone 901-521-2934

Volume 45, No. 6

September 25, 1980

Cottonseed moved to oil mills at an increasing rate during the week ended September 24, according to the Cotton Division, Agricultural Marketing Service, USDA. Harvesting and ginning gained momentum in southeastern and south central states and continued to make good progress in central Texas. Only a few gins were still operating in south Texas where harvest was about completed. Showers moved across portions of south central states, temporarily delaying picking. Onde certificates received from licensed chemists during the period totaled 1,294.

Prices for cottonseed and cottonseed products were mostly steady. Ginners in southern and southeastern states paid growers \$100.00 to \$160.00 per ton for cottonseed. Oil mills paid ginners \$135.00 to \$140.00 per ton basis grade 100. Ginners in Texas paid growers \$80.00 to \$130.00 per ton "as is". Corpus Christi area growers received about \$100.00 per ton basis grade 100 for seed at the gin. Oil mills paid ginners in Texas \$120.00 to \$130.00 per ton basis grade 100. Wholesale prices for sacked 41 percent protein cottonseed meal ranged from \$221.00 to \$260.00 per ton. Sacked hulls were quoted from \$68.00 to \$98.00 per ton.

obttonseed production for 1980 was forecast at 4.58 million tons, according to the Crop Reporting Board. This was based on a three year average lint-seed ratio and expected production of 11.7 million bales. The current cottonseed projection is 21 percent below 1979. Acreage of all cotton for harvest was estimated 13.3 million acres, four percent more than last year.

COTTONSEED AND COTTONSEED PRODUCT PRICES DOLLARS PER TON

	Prices	paid	Oil mill	prices		Wholesale	orice	
State	producers	at gins	Basis		41% Prot	ein meal	Hu]	1s
- State	Range	Average	grade (100)	As is	Bulk	Sacked	Bulk	Sacked
North Carolina	120*	120.00*						
South Carolina	105-125	119.10	135		240	260	. 65	85
Georgia	110-160	126.90	135		215	230	65-78	80-98
Alabama								
Mississippi	110-140	126.00	140		225	245	65	85
Tennessee	100-140	115.90						
Missouri	120-140	115.10				250	45	
Arkansas	100-140	121.80	140		220	245	58	68
Louisiana Oklahoma								
Texas w Mexico	80-130	106.40	120-130		205-224	221-244	50-55	78-80
Arizona California								

^{*} Based on only one or two reports.

Marketing		St	andard grades	1/	I	Prices - Dollar	rs 2/
services office	Low	High	Average this report	Average last report	Range	Average this report	Average last repor
			NORT	H CAROLINA			
	207.0	1 1000 0	-341 0				
Florence	81.5	106.0	98.5		120*	120.00*	
			SOUT	H CAROLINA			
Florence	70.0	105.5	100.0		105-125	119.10	
				GEORGIA			
						106.00	5 %
Macon	87.5	106.5	97.5		110-160	126.90	100
				ALABAMA			
Birmingham	83.5	107 - 0	95.0				
Montgomery	83.5	98.5	93.0				
State	83.5	107.0	95.0				
			MI	SSISSIPPI			
Greenwood	75.0	105.0	94.0		126-140	131.10	
Memphis .	85.5	100.5	93.5		110-135	122.90	
State	75.0	105.0	93.5		110-140	126.00	
	-		<u>T</u>	ENNESSEE			4%
Memphis	86.5	100.0	93.0		100-140	115.90	
			м	ISSOURI			
Hayti	74.0	108.0	94.0		120-140	115.10	
nayer							
			<u>A</u>	RKANSAS			
Blytheville	84.0	101.5	92.0		100-140	120.50	-
Little Rock	84.0 88.0	106.0 97.5	93.5 91.5		140*	140.00*	
Memphis State	84.0	106.0	93.0		100-140	121.80	
beate							
			<u>L</u>	OUISIANA			
Winnsboro	82.0	102.0	93.5				
HILLISDOLO	0210	20210	,,,,				

Marketing		St	andard grades	1/	Prices - Dollars 2/				
services	ervices Low High		Average	Average	Range	Average	Average		
office	1		this report	last report	_	this report	last report		

OKLAHOMA

Altus Dallas

State

				IEARS			
Abilene							
Altus							
4 tin	82.5	110.5	97.5	96.5	95-130	108.20	108.90
Corpus Christi	71.0	97.5	86.5	86.5			
Dallas	84.5	100.5	93.0	92.5	100-122	105.40	100.80
El Paso							
Harlingen	71.0	101.5	88.0	86.0	80-110	98.30	102.80
Lubbock							
State	71.0	110.5	93.5	92.5	80-130	106.40	105.60

NEW MEXICO

El Paso Lubbock

State

ARIZONA

E Centro El Paso Phoenix

State

CALIFORNIA

Bakersfield El Centro Fresno

State

AMERICAN PIMA

El Paso Phoenix

Based on grade certificates received from licensed chemists for the period ended September 1980.

2/ Prices paid farmers for cottonseed by ginners for the period ended September 24, 1980.

* Based on only one or two reports.







Volume 45, No. 5

September 18, 1980

Movement of cottonseed to Texas oil mills was again on the upswing following recent rains. Picking was virtually completed in Harlingen and Corpus Christi territories. Land preparation was well advanced in these earlier areas. Picking made good headway in the Austin territory and moved along rapidly in the Dallas area. Elsewhere across the Belt the harvest was in initial stages.

Cottonseed prices paid to growers ranged from \$90.00 to \$125.00 per ton at the gin. Corpus Christi area growers received \$105.00 per ton, basis grade 100, for seed at the gin. Oil mills paid ginners \$120.00 to \$130.00 per ton basis grade 100 and around \$122.00 per ton on an "as is" basis. Wholesale prices for sacked 41 percent protein cottonseed meal ranged from \$216.00 to \$240.00 per ton with bulk meal trading from \$200.00 to \$215.00. Bulk hulls were quoted from \$50.00 to \$55.00 per ton and sacked hulls from \$74.00 to \$80.00.

COTTONSEED AND COTTONSEED PRODUCT PRICES DOLLARS PER TON

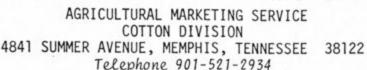
	Price	es paid	Oil mill	prices		Wholesale price						
State		rs at gins			41% Pr	rotein meal	:	H	u11	s		
Range : Averag	: Average	grade : (100) :	As is	Bulk	Sacked	:	Bu1k	:	Sacked			
Texas	: : 90-125	: : 105.60	: : :120-130:	122 :	200-215	: : 216-240	:	50-55	:	74-80		
	:	:	: :	:		:	:		:			

Marketing		Star	ndard Grades	1/	: Pr	ices - Doll	ars 2/
Services Office	Low	: High	: Average :this report	: Average :last repor	Range:	Average : his report:	Average last report
			TE	XAS			
Austin	88.0	104.5	96.5	95.0	90-125	108.90	108.10
Corpus Christi	70.0	98.5	86.5	87.5			
Dallas	86.0	101.0	92.5	93.5	97-115	100.80	100.60
Harlingen	76.5	97.5	86.0	93.5	90-114	102.80	101.70
State	70.0	104.5	92.5	92.0	90-125	105.60	103.90

Based on grade certificates received from licensed chemists for the period ended September 17, 1980.

^{2/} Prices paid farmers for cottonseed by ginners for the period ended September 17, 1980.







Volume 45, No. 4

September 11, 1980

Harvesting and ginning slowed in south Texas and cottonseed receipts at oil mills declined during the week ending September 10, according to the Cotton Division, Agricultural Marketing Service, USDA. Rains slowed picking in some central Texas areas late in the week. First bales of 1980-crop cotton have been ginned in most states, but general harvest has been limited to Texas. Cottonseed grade certificates received from licensed chemists totaled 491 this week.

Prices paid Texas growers for cottonseed averaged slightly higher at \$103.90 per ton compared to \$102.10 a week ago. "As is" prices paid growers ranged from \$89.00 to \$125.00 per ton. Oil mills paid ginners \$120.00 to \$125.00 per ton basis grade 100 and \$117.00 per ton "as is" for cottonseed. Wholesale product prices were about steady with a week earlier.

COTTONSEED AND COTTONSEED PRODUCT PRICES DOLLARS PER TON

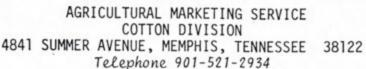
	Prices paid	Oil mill prices	Wholesale price							
State	producers at gins	Basis :	41% Protein meal :	Hulls						
State	Range Average	grade : As is (100) :	Bulk Sacked	Bulk : Sacked						
Texas	: : 89-125 : 103.90	: 120-125: 117 :	: : : : : : : : : : : : : : : : : : :	: 48-54 : 74-78						
	: :	: : :	: : : :	:						

Marketing		Star	ndard Grades	1/	: Pr	: Prices - Dollars 2/						
Services Office	Low	High	: Average :this report	: Average :last repor	:Range:t	Average : his report:	Average last report					
			TE	XAS								
Austin	84.5	103.0	95.0	94.5	90-125	108.10	102.70					
Corpus Christi	71.0	101.0	87.5	88.5	90-110	100.80	96.70					
Dallas	88.0	100.0	93.5	-	97-107	100.60	-					
Harlingen	70.5	105.5	93.5	91.5	89-114	101.70	106.70					
State	70.5	105.5	92.0	91.0	89-125	103.90	102.10					

Based on grade certificates received from licensed chemists for the period ended September 10, 1980.

^{2/} Prices paid farmers for cottonseed by ginners for the period ended September 10, 1980.

UNITED STATES DEPARTMENT OF AGRICULTURE





Volume 45, No. 3

September 4, 1980

Cottonseed moved to Texas oil mills at a slower pace during the week ended September 3, according to the Cotton Division, Agricultural Marketing Service, USDA. Harvesting is virtually completed in the Harlingen and Corpus Christi areas and in late stages in the Upper Coastal Bend. Harvesting moved rapidly in the Austin area and picking advanced northward into the Dallas territory. Cottonseed grade certificates received totaled 367 compared with 494 last week.

Cottonseed prices paid to growers on an "as is" basis ranged from \$85.00 to \$115.00 per ton. Oil mills paid ginners \$120.00 per ton for seed basis grade 100. Wholesale prices for cottonseed meal and hulls were fairly steady. Sacked 41 percent protein meal was quoted at \$211.00 to \$228.00 per ton and bulk meal from \$195.00 to \$210.00 per ton. Bulk cottonseed hulls traded from \$50.00 to \$54.00 per ton with sacked hulls moving in the \$74.00 to \$80.00 per ton range.

COTTONSEED AND COTTONSEED PRODUCT PRICES DOLLARS PER TON

	Price	es paid	Oil mi	11 p	rices	Wholesale price						
Chaha	producer	s at gins	Basis	:		41%	Prote	in meal	:	Н	ulls	
	Average	grade (100)	: A:	s is	Bulk	:	Sacked	:	Bulk	Sacked		
Texas	: : 85-115	: : 102.10	: : 120	:	:	195-210	:	211-228	: : :	50-54	: : 74-80	

Marketing		Star	ndard Grades	1/	: Pr	ices - Doll	lars 2/
Services Office	Low	High	: Average :this report	: Average :last repor	Range:	Average : his report:	Average last report
			TE	XAS			
Austin	82.0	103.0	94.5	93.5	90-115	102.70	104.00
Corpus Christi	70.5	101.0	88.5	90.5	85-110	96.70	100.40
Harlingen	73.5	105.0	91.5	93.5	89-113	106.70	106.90
State	70.5	105.0	91.0	92.0	85-115	102.10	103.80

^{1/} Based on grade certificates received from licensed chemists for the period ended September 3, 1980.

 $[\]underline{2}/$ Prices paid farmers for cottonseed by ginners for the period ended September 3, 1980



UNITED STATES DEPARTMENT OF AGRICULTURE

AGRICULTURAL MARKETING SERVICE
COTTON DIVISION
4841 SUMMER AVENUE, MEMPHIS, TENNESSEE 38122
Telephone 901-521-2934

Volume 45, No. 2

August 28, 1980

Cottonseed movement to south Texas oil mills continued at a steady pace during the week ended August 27, according to the Cotton Division, Agricultural Marketing Service, USDA. Harvesting lingered in final stages in the Harlingen and Upper Coastal Bend areas. Gins continued to reduce the large volume of stored cotton in the Corpus Christi area, but the process has been slow since some modules are wet. Harvesting in the central Texas Blacklands continues at a rapid pace with a steady northward movement. Grade certificates received from licensed chemists totaled 494 for the week ended August 27.

Growers received prices ranging from \$89.00 to \$120.00 per ton on an "as is" basis, up slightly from last week. Oil mill prices for cottonseed were steady at \$120.00 per ton basis grade 100. Cottonseed grades fell within the 71.0 to 106.0 range. Wholesale prices for sacked 41 percent protein cottonseed meal were \$201.00 to \$223.00. Sacked hull prices varied from \$68.00 to \$80.00 per ton.

COTTONSEED AND COTTONSEED PRODUCT PRICES DOLLARS PER TON

	-	Prices Paid				Oil Mi	1 Pric	es	Wholesale Price 41% Protein Meal : Hulls					
State		Producer	rs	at Gins		Basis :								
		Range	:	Average		Grade (100)	: As is	s	Bulk	:	Sacked	:	Bu1k	Sacked
	:	500,500,000	:		:	1.04.507.000	:		:	:		:		:
TEXAS	:	89-120	:	103.80	:	120	:		:186-205	:	201-223	:	50	: 68-80
	:		:		:		:		:	:		:		:

United States Standard Grades for Cottonseed Graded and Prices Paid Farmers Per Ton for Cottonseed

Marketing		Standard Grad	es 1/	: Prices -	- Dollars 2/
Services Office	Low	High	Average	Range	Average
		Т	EXAS		
Austin	88.0	101.0	93.5	90-115	104.00
Corpus Christi	71.0	105.0	90.5	89-110	100.40
Harlingen	73.0	106.0	93.5	89-120	106.90
State	71.0	106.0	92.0	89-120	103.80

^{1/} Based on grade certificates issued by licensed chemists for the period ended August 27, 1980.

2/ Prices paid farmers for cottonseed by ginners for the period ended August 27, 1980.

UNITED STATES DEPARTMENT OF AGRICULTURE





Volume 45, No. 1

August 21, 1980

Cottonseed movement to south Texas oil mills was at a steady pace during the week ended August 20, according to the Cotton Division, Agricultural Marketing Service, USDA. The cotton harvest was gaining momentum before recent rains in the Upper Coastal Bend and was in final stages in the Coastal Bend and Harlingen territories. This is the first Cottonseed Review for the 1980-81 season and will be followed with weekly issues during active cotton harvesting.

Cottonseed prices paid to growers ranged generally from \$95.00 to \$113.00 per ton on an "as is" basis. Oil mills paid ginners \$120.00 per ton, basis grade 100. Cottonseed grades ranged from 83.5 to 109.0 in the Corpus Christi area, 73.0 to 110.0 in the Harlingen area and 82.5 to 99.5 in the Austin area. Wholesale prices for sacked 41 percent protein cottonseed meal varied from \$201.00 to \$223.00 per ton. Bulk hulls traded at \$50.00 per ton and sacked hulls from \$68.00 to \$80.00.

COTTONSEED AND COTTONSEED PRODUCT PRICES DOLLARS PER TON

		Prices Paid			Oil Mill Prices				Wholesale Price						
State		Producers at Gins			Basis :		41% Protein Meal : Hulls					11s			
State		Range	: Ave	rage	Grade : As is Bulk : Sacked		Sacked	:	Bulk	Sacked					
	:		:	5		:		:	:		:		:		
TEXAS	:	95-113	: 106	.00	120	:		:186-205	:	201-223	:	50	: 68-80		
	:		:	23		:		:	:		:		:		

Marketing Services Office	Standard Grades 1./			: Prices - Dollars 2/	
	Low	High	Average	Range	Average
		<u>T</u>	EXAS		
Austin	82.5	99.5	92.0	100**	100.00*
Corpus Christi	83.5	109.0	96.0	95-110	103.40
Harlingen	73.0	110.0	99.5	107-113	110.80
State	73.0	110.0	98.0	95-113	106.00

Based on grade certificates issued by licensed chemists for the period ended August 20, 1980.

^{2/} Prices paid farmers for cottonseed by ginners for the period ended August 20, 1980.

Based on only one or two reports.