

We thank you for your time spent taking this survey. Your response has been recorded.

Below is a summary of your responses

Download PDF

This survey is to be completed by all CACREP-accredited programs and must be submitted by December 31, 2022. NOTE: All data for this report should be from Academic Year 2021-2022. If you have any questions or need assistance in completing this survey, please contact the CACREP office at 703.535.5990 or cacrep@cacrep.org.

## Institution Name:

Texas Tech University

## Institution Type:

Public

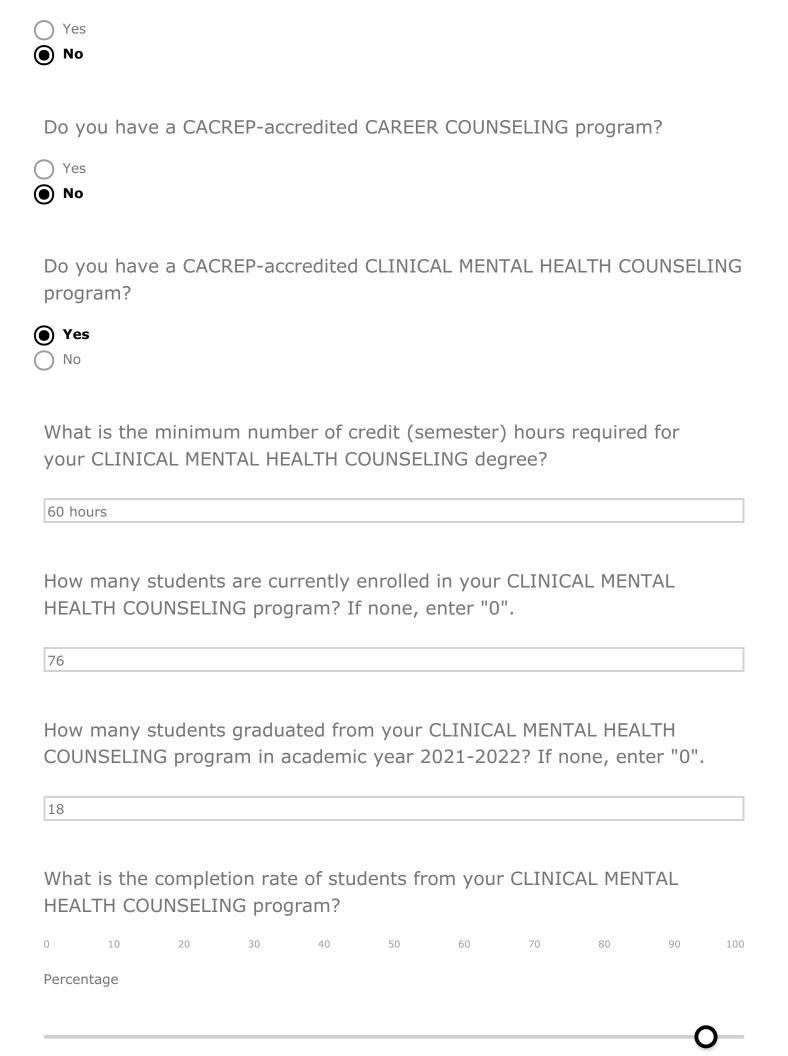
Private Non-Profit

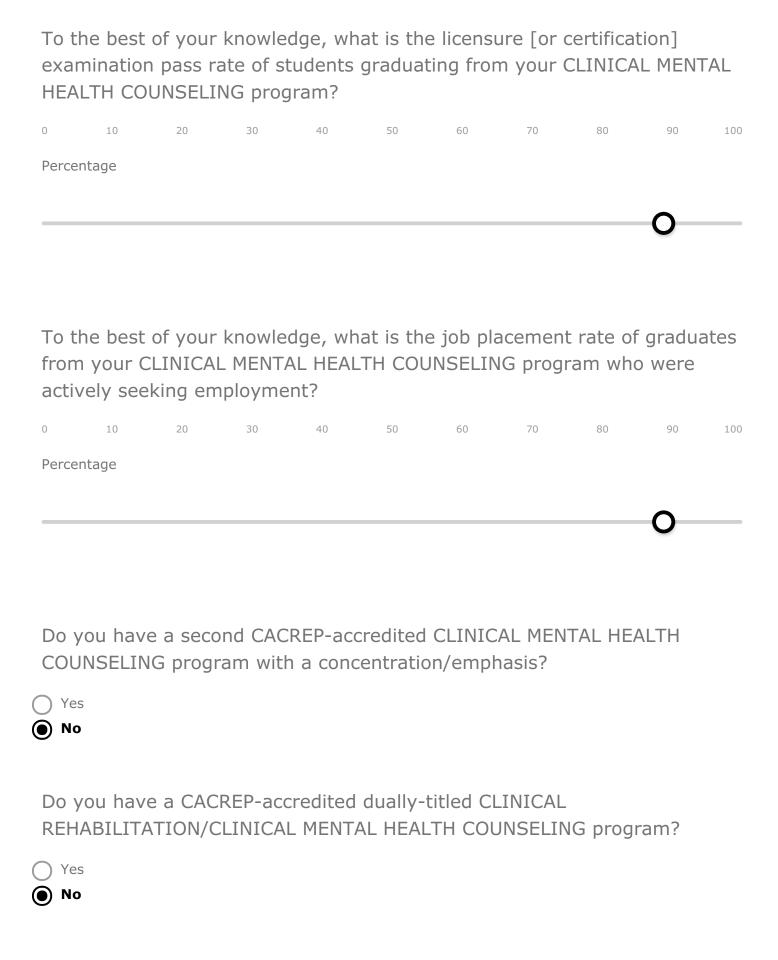
Private For-Profit

## Institution's Headquarters

Texas ▼

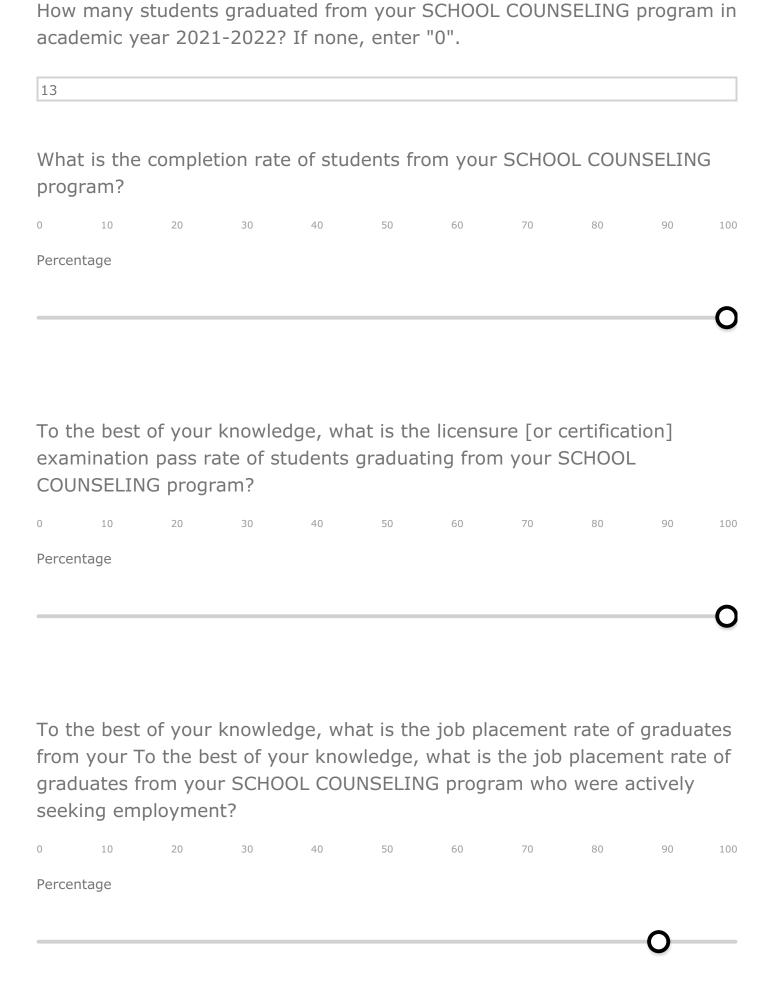
Do you have a CACREP-accredited ADDICTION COUNSELING program?





Do you have a CACREP-accredited CLINICAL REHABILITATION COUNSELING program?

| Yes  No   |
|---|
|   |
| Do you have a CACREP-accredited COLLEGE COUNSELING AND STUDENT AFFAIRS or STUDENT AFFAIRS AND COLLEGE COUNSELING program? |
| Yes No  |
| Do you have a CACREP-accredited MARRIAGE, COUPLE, AND FAMILY COUNSELING program?  |
| Yes No  |
| Do you have a CACREP-accredited REHABILITATION COUNSELING program?  |
| Yes No  |
| Do you have a CACREP-accredited SCHOOL COUNSELING program?  |
| ● Yes  No   |
| What is the minimum number of credit (semester) hours required for your SCHOOL COUNSELING degree?                         |
| 48 hours  |
| How many students are currently enrolled in your SCHOOL COUNSELING program? If none, enter "0".                           |
| 0   |



Are you able to provide demographic information about students enrolled in

your CACREP-accredited MASTER'S level COUNSELING program(s)?



Master's Student Demographics: Please provide the number of students currently enrolled in your CACREP-accredited master's level program(s) for each category below. All categories with an asterisk require an answer. If you are unable to answer for a particular category or do not have any students that identify with a particular category, please enter "0".

|  | Male | Female | Non-Binary/Gender Fluid |
|--|------|--------|-------------------------|
| American Indian or<br>Native Alaskan   | 0    | 1      | 0                       |
| Asian                                  | 1    | 5      | 0                       |
| Black                                  | 0    | 7      | 0                       |
| Hawaiian Native or<br>Pacific Islander | 0    | 0      | 0                       |
| Hispanic                               | 1    | 5      | 0                       |
| Two or More                            | 0    | 0      | 0                       |
| Unknown/Other                          | 0    | 0      | 0                       |
| White                                  | 13   | 41     | 2                       |
| International Student                  | 0    | 0      | 0                       |
| Active Duty Military                   | 0    | 0      | 0                       |
| Veteran                                | 3    | 1      | 0                       |
| With a Disability                      | 0    | 1      | 0                       |

Do you have a CACREP-accredited COUNSELOR EDUCATION AND SUPERVISION program?



How many credit (semester) hours beyond a CACREP-accredited master's

SUPERVISION doctoral degree? 63 How many students are currently enrolled in your COUNSELOR EDUCATION AND SUPERVISION doctoral degree program? If none, enter "0". 72 How many applications for your COUNSELOR EDUCATION AND SUPERVISION doctoral degree program did you receive in academic year 2021-2022? If none, enter "0". 31 How many students graduated from your COUNSELOR EDUCATION AND SUPERVISION doctoral program in academic year 2021-2022? If none, enter "0". 9 What is the completion rate of students from your COUNSELOR EDUCATION AND SUPERVISION doctoral program? 60 100 Percentage

degree do you require for your COUNSELOR EDUCATION AND

To the best of your knowledge, what is the job placement rate of graduates from your To the best of your knowledge, what is the job placement rate of graduates from your COUNSELOR EDUCATION AND SUPERVISION doctoral program who were actively seeking employment?

0 10 20 30 40 50 60 70 80 90 100

Are you able to provide demographic information about students enrolled in your CACREP-accredited COUNSELOR EDUCATION AND SUPERVISION doctoral program?





Doctoral Student Demographics: Please provide the number of students currently enrolled in your CACREP-accredited COUNSELOR EDUCATION AND SUPERVISION doctoral program for each category below. All categories with an asterisk require an answer. If you are unable to answer for a particular category or do not have any students that identify with a particular category, please enter "0".

|  | Male | Female | Non-Binary/Gender Fluid |
|--|------|--------|-------------------------|
| American Indian or<br>Native Alaskan   | 0    | 1      | 0                       |
| Asian                                  | 1    | 2      | 0                       |
| Black                                  | 3    | 10     | 0                       |
| Hawaiian Native or<br>Pacific Islander | 0    | 0      | 0                       |
| Hispanic                               | 4    | 9      | 0                       |
| Two or More                            | 0    | 0      | 0                       |
| Unknown/Other                          | 0    | 0      | 0                       |
| White                                  | 13   | 27     | 0                       |
| International Student                  | 0    | 2      | 0                       |
| Active Duty Military                   | 0    | 0      | 0                       |
| Veteran                                | 5    | 1      | 0                       |
| With a Disability                      | 0    | 0      | 0                       |

| Certificate Program Name  |           |
|---|-----------|
| Degree Program Name   |           |
| Please select all programs offered by your academic counseling uare NOT ACCREDITED by CACREP. | unit that |
|   |           |

Female

Non-Binary/Gender Fluid

Male

Mental Health Counseling Certificate and College Student Counseling Certificate

All degree programs are CACREP accredited

Are you able to provide demographic information about FULL-TIME faculty members in your academic counseling unit?



FULL-TIME Faculty Demographics: Please provide the number of full-time faculty members in your academic counseling unit for each category below. All categories with an asterisk require an answer. If you are unable to answer for a particular category or do not have any students that identify with a particular category, please enter "0".

|  | Male | Female | Non-Binary/Gender Fluid |
|--|------|--------|-------------------------|
| American Indian or<br>Native Alaskan   | 0    | 0      | 0                       |
| Asian                                  | 0    | 0      | 0                       |
| Black                                  | 0    | 1      | 0                       |
| Native Hawaiian or<br>Pacific Islander | 0    | 0      | 0                       |
| Hispanic                               | 1    | 0      | 0                       |
| Two or More                            | 0    | 0      | 0                       |
| Unknown/Other                          | 0    | 0      | 0                       |
| White                                  | 1    | 3      | 0                       |
| Veteran                                | 0    | 0      | 0                       |
| With a Disability                      | 0    | 0      | 0                       |

| Has your counseling program lost faculty (retirement or resignation) in the past 12 months?   |
|---|
| <ul><li>✓ Yes</li><li>● No</li></ul>  |
| Does your program anticipate any new faculty positions being added in the next 12 months?   |
| <ul><li>Yes</li><li>No</li></ul>  |
| How is your accredited program(s) primarily delivered   |
| at a campus location on a digital platform  |
| Do you support a residency/in-person requirement for all programs regardless of program primary delivery method?  |
| 5. Please provide a rationale for your response   |
| The majority of our PhD students come from Texas (but outside of Lubbock) or out of state. Our enrollment would suffer if students had to do a semester or longer residency at the main campus.   |
| Please provide a name and contact email address of the person completing this survey. This address will be used if the CACREP office has any questions about the information provided in this survey.  Loretta Bradley (loretta.bradley@ttu.edu) or L.J. Gould (lj.gould@ttu.edu) |
|   |

Final comments? Please share them below:

REMINDER: Programs/Student Outcomes must be made publicly available on your program's website. The information to be posted includes the following four data points regarding each of your accredited specialty areas: (a) number of graduates in the past year, (b) completion rate, (c) licensure or certification examination pass rate, and (d) job placement rate of students/graduates. Posting a URL link to your completed Vital Statistics Survey report will satisfy this requirement.

Once this data has been posted, send the URL link to the location on your website via email to cacrep@cacrep.org. If your program submitted a Vital Statistics Survey last year and you have previously posted program outcomes on the program website, you need to update your program outcomes report to reflect the most current data. If the URL link to the outcomes report changes when you update this information, you need to send a copy of the new URL link via email to cacrep@cacrep.org.

You will NOT have an opportunity to receive a copy of your completed survey later. If you want a copy of your completed report, please ensure that you click the arrow at the bottom of the page and download the PDF.



Definitely

Powered by Qualtrics ☐