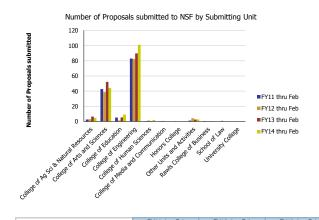
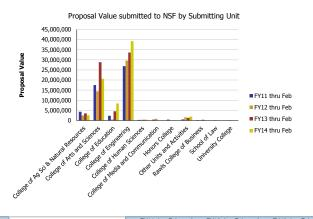
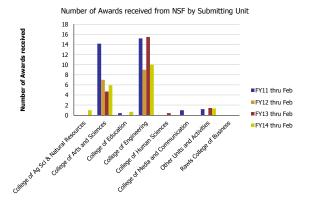
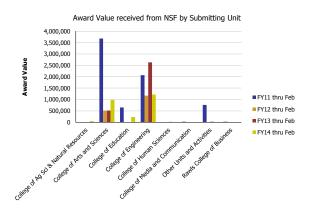
## Research Metrics through February FY14 (by Submitting Unit) NSF





Number of Proposals submitted	FY11 thru Feb	FY12 thru Feb	FY13 thru Feb	FY14 thru Feb	Proposal Value	FY11 thru Feb	FY12 thru Feb	FY13 thru Feb	FY14 thru Feb
College of Ag Sci & Natural Resources	2.60	2.83	6.43	4.68	College of Ag Sci & Natural Resources	4,269,744	2,446,230	3,495,804	2,545,758
College of Arts and Sciences	42.72	38.69	52.26	44.24	College of Arts and Sciences	17,515,195	14,468,848	28,847,801	20,576,261
College of Education	5.09	1.40	5.40	9.19	College of Education	2,336,796	497,659	4,515,650	8,421,923
College of Engineering	83.13	82.52	89.74	101.12	College of Engineering	26,884,242	29,675,962	33,600,140	39,255,172
College of Human Sciences	0.40	1.33	0.52	2.00	College of Human Sciences	230,190	355,964	377,883	344,697
College of Media and Communication	0.20	0.70			College of Media and Communication	433,081	780,730		
Honors College	0.20				Honors College	433,081			
Other Units and Activities	1.21	4.28	2.53	2.69	Other Units and Activities	538,454	1,544,988	1,311,018	1,967,896
Rawls College of Business	0.45		0.12	0.08	Rawls College of Business	222,796		359,972	48,000
School of Law		1.00			School of Law		204,720		
University College		0.25			University College		136,687		
Total	136	133	157	164	Total	52,863,579	50,111,789	72,508,267	73,159,707





Number of Awards received	FY11 thru Feb	FY12 thru Feb	FY13 thru Feb	FY14 thru Feb	Award Value	FY11 thru Feb	FY12 thru Feb	FY13 thru Feb	FY14 thru Feb
College of Ag Sci & Natural Resources				1.00	College of Ag Sci & Natural Resources				53,336
College of Arts and Sciences	14.15	7.00	4.70	5.93	College of Arts and Sciences	3,682,675	507,064	517,087	978,027
College of Education	0.40			0.68	College of Education	651,820			223,037
College of Engineering	15.20	9.00	15.48	10.05	College of Engineering	2,071,685	1,166,505	2,634,519	1,216,255
College of Human Sciences			0.40		College of Human Sciences			17,674	
College of Media and Communication	1.00				College of Media and Communication	20,144			
Other Units and Activities	1.20		1.42	1.34	Other Units and Activities	761,705		21,700	3,625
Rawls College of Business	0.05				Rawls College of Business	20,750			
Total	32	16	22	19	Total	7,208,780	1,673,569	3,190,980	2,474,279

Mar 31, 2014 1 12:48:19 PM