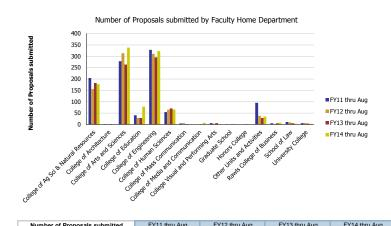
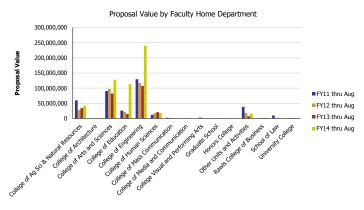
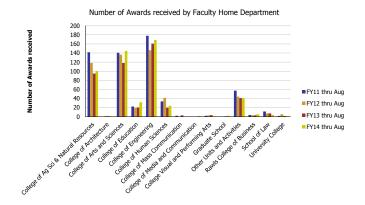
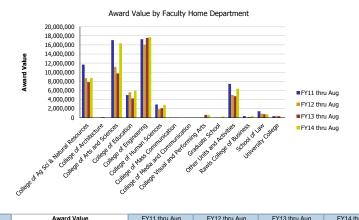
Research Metrics through August FY14 (by Faculty Home Department)





Number of Proposals submitted	FY11 thru Aug	FY12 thru Aug	FY13 thru Aug	FY14 thru Aug	Proposal Value	FY11 thru Aug	FY12 thru Aug	FY13 thru Aug	FY14 thru Aug
College of Ag Sci & Natural Resources	204.05	156.14	182.49	177.06	College of Ag Sci & Natural Resources	59,713,030	27,447,269	33,977,451	41,874,647
College of Architecture	1.50		1.50	0.10	College of Architecture	730,981		13,694	72,000
College of Arts and Sciences	278.19	313.26	263.79	338.04	College of Arts and Sciences	90,239,728	97,520,589	81,851,856	128,011,047
College of Education	40.06	28.56	28.40	78.31	College of Education	26,197,475	21,287,178	14,382,748	113,164,967
College of Engineering	328.00	310.63	295.09	322.43	College of Engineering	129,609,598	116,233,178	107,105,036	239,525,071
College of Human Sciences	54.70	65.04	70.92	65.41	College of Human Sciences	11,893,623	17,781,687	20,537,615	17,583,986
College of Mass Communication	4.31	5.65	1.33	0.60	College of Mass Communication	2,350,871	1,562,665	28,250	40,996
College of Media and Communication			0.67	7.58	College of Media and Communication			16,750	1,544,509
College Visual and Performing Arts	6.00	3.17	5.70	1.00	College Visual and Performing Arts	452,389	4,215,720	98,541	6,000
Graduate School	1.00		1.00	2.00	Graduate School	100,000		126,000	674,270
Honors College		1.00	0.50		Honors College		37,456	0	
Other Units and Activities	95.42	38.08	28.61	34.88	Other Units and Activities	37,938,892	17,759,309	6,899,509	15,316,068
Rawls College of Business	5.08	2.50	5.42	7.34	Rawls College of Business	892,510	2,024,745	1,018,637	2,090,016
School of Law	10.98	9.10	5.00	4.00	School of Law	9,834,280	1,357,201	770,369	957,678
University College	5.71	6.87	3.58	3.25	University College	996,559	1,425,944	541,475	514,747
Total	1,035	940	894	1,042	Total	370,949,937	308,652,941	267,367,931	561,376,002





Number of Awards received	FY11 thru Aug	FY12 thru Aug	FY13 thru Aug	FY14 thru Aug	Award Value	FY11 thru Aug	FY12 thru Aug	FY13 thru Aug	FY14 thru Aug
College of Ag Sci & Natural Resources	141.50	118.10	94.69	99.56	College of Ag Sci & Natural Resources	11,646,892	8,696,366	7,818,625	8,731,074
College of Architecture		1.50	1.00	0.50	College of Architecture		92,318	105,179	57,354
College of Arts and Sciences	140.51	136.42	117.96	144.85	College of Arts and Sciences	17,043,034	11,159,758	9,716,029	16,392,135
College of Education	22.18	19.65	20.35	31.95	College of Education	4,973,165	5,565,174	4,234,846	5,875,187
College of Engineering	177.80	146.23	160.47	168.59	College of Engineering	17,271,327	16,057,257	17,541,833	17,718,067
College of Human Sciences	33.40	41.40	19.77	23.94	College of Human Sciences	2,915,628	1,861,744	2,091,925	2,839,617
College of Mass Communication	1.75		3.00	0.50	College of Mass Communication	55,769		36,700	1,915
College of Media and Communication				1.50	College of Media and Communication				14,415
College Visual and Performing Arts	2.00	3.00	3.17	0.34	College Visual and Performing Arts	30,500	40,500	595,344	595,015
Graduate School			1.00	2.00	Graduate School			44,000	226,029
Other Units and Activities	57.30	44.10	41.01	40.41	Other Units and Activities	7,447,989	5,009,480	4,723,010	6,396,865
Rawls College of Business	3.66	3.00	2.90	5.51	Rawls College of Business	360,272	91,828	108,909	342,940
School of Law	11.25	7.10	7.00	4.00	School of Law	1,406,531	876,092	746,289	716,433
University College	1.65	5.50	1.68	1.35	University College	335,809	384,789	341,657	61,009
Total	593	526	474	525	Total	63,486,917	49,835,306	48,104,346	59,968,055