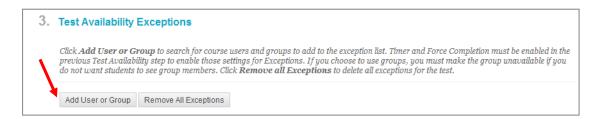




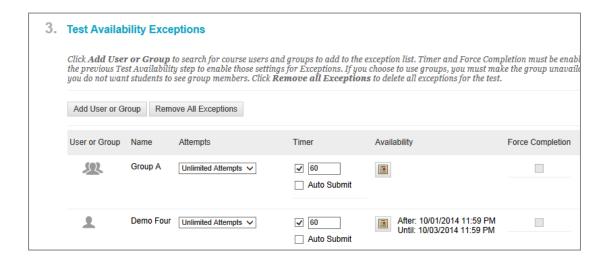
Test Availability Exceptions

Students need extra time for exams and/or need to take a makeup test.

- 1. Open the Blackboard course and click on the action link for the test to modify.
- 2. Select Edit the Test Options. Scroll to the Test Availability Exceptions section in Test Options (see image below).
- 3. Click the Add User or Group button. Select the students and/or groups. (Tip: If you have multiple students who need the same amount of additional time, create a group for those students first (Control Panel > Users and Groups) and then select that group here.) Click Submit.



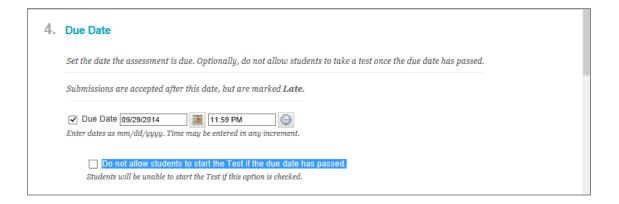
5. You now have the ability to set a unique set of exemptions (# of Attempts, Timer, Availability dates, and Force Completion) for each student or group selected. This availability date and time field will even work outside the pre-existing availability settings used by the other students taking the exam. (Please read the important note below.)







Important Note: <u>Do not check the box noted below in the Due Date section if you want a student to be able to take the test after the due date.</u> Checking this box under the Due Date field will override the Test Availability Exceptions and prevent a test from opening where the availability date in Test Availability Exceptions is after the Due Date.



6. Click Submit to save these updated test options.